

## NVIDIA MLNX\_OFED Documentation v5.8-3.0.7.0 LTS

### **Table of contents**

Release Notes	11
General Support	15
Changes and New Features	31
Bug Fixes in This Version	36
Known Issues	43
User Manual	84
Introduction	84
Installation	96
Features Overview and Configuration	97
Programming	98
InfiniBand Fabric Utilities	101
Troubleshooting	112
Common Abbreviations and Related Documents	113
Documentation History	117
Release Notes History	117
User Manual Revision History	117

## **List of Figures**

Figure 0. Image2019 1 10 10 55 56 Version 1 Modificationdate 1701011595347 Api V2 Figure 1. Procedure Heading Icon Version 1 Modificationdate 1701011597990 Api V2 Figure 2. Procedure Heading Icon Version 1 Modificationdate 1701011597990 Api V2 Figure 3. Worddave635fed9c99097774044df72a47e9130 Version 1 Modificationdate 1701011602127 Api V2 Figure 4. Image2019 2 12 10 26 53 Version 1 Modificationdate 1701011606717 Api V2 Figure 5. Procedure Heading Icon Version 1 Modificationdate 1549377199353 Api V2 Figure 6. Procedure Heading Icon Version 1 Modificationdate 1549377199353 Api V2 Figure 7. Procedure Heading Icon Version 1 Modificationdate 1701011610640 Api V2 Figure 8. Procedure Heading Icon Version 1 Modificationdate 1701011611560 Api V2 Figure 9. Procedure Heading Icon Version 1 Modificationdate 1701011611560 Api V2 Figure 10. Procedure Heading Icon Version 1 Modificationdate 1701011615237 Api V2

Figure 11. Image2022 7 26 10 29 13 Version 1 Modificationdate 1701011623423 Api V2

Figure 12. Image2022 7 28 14 58 53 Version 1 Modificationdate 1701011623753 Api V2

Figure 13. Image2022 7 28 15 0 34 Version 1 Modificationdate 1701011624873 Api V2

Figure 14. Image2022 7 28 14 59 57 Version 1 Modificationdate 1701011624540 Api V2

Figure 15. Image2022 7 28 15 1 11 Version 1 Modificationdate 1701011625267 Api V2

Figure 16. Image2022 7 28 15 1 42 Version 1 Modificationdate 1701011625610 Api V2

Figure 17. Image2022 7 28 15 2 14 Version 1 Modificationdate 1701011625947 Api V2

Figure 18. Image2022 7 28 15 4 11 Version 1 Modificationdate 1701011626303 Api V2

Figure 19. Image2022 7 28 15 6 40 Version 1 Modificationdate 1701011626693 Api V2

Figure 20. Procedure Heading Icon Version 1 Modificationdate 1701011654340 Api V2

Figure 21. Procedure Heading Icon Version 1 Modificationdate 1701011654340 Api V2

Figure 22. Procedure Heading Icon Version 1 Modificationdate 1701011654340 Api V2

Figure 23. Procedure Heading Icon Version 1 Modificationdate 1701011654340 Api V2

Figure 24. Procedure Heading Icon Version 1 Modificationdate 1701011654340 Api V2

Figure 25. Procedure Heading Icon Version 1 Modificationdate 1701011654340 Api V2

Figure 26. Procedure Heading Icon Version 1 Modificationdate 1701011663163 Api V2

Figure 27. Procedure Heading Icon Version 1 Modificationdate 1701011663163 Api V2

Figure 28. Procedure Heading Icon Version 1 Modificationdate 1701011663163 Api V2

Figure 29. Procedure Heading Icon Version 1 Modificationdate 1701011663163 Api V2

Figure 30. Worddavb2ee67a7eb9aae5c536610e39a37dcc5 Version 1 Modificationdate 1701011668327 Api V2

Figure 31. Worddav6931c32564b3b0c166f4a26788219144 Version 1 Modificationdate 1701011667577 Api V2

Figure 32. Procedure Heading Icon Version 1 Modificationdate 1701011667360 Api V2

Figure 33. Image2019 3 8 12 50 6 Version 1 Modificationdate 1701011666903 Api V2

Figure 34. Procedure Heading Icon Version 1 Modificationdate 1701011667360 Api V2

Figure 35. Procedure Heading Icon Version 1 Modificationdate 1701011667360 Api V2

Figure 36. Procedure Heading Icon Version 1 Modificationdate 1701011667360 Api V2

Figure 37. Procedure Heading Icon Version 1 Modificationdate 1701011667360 Api V2

Figure 38. Procedure Heading Icon Version 1 Modificationdate 1701011667360 Api V2

Figure 39. Procedure Heading Icon Version 1 Modificationdate 1701011667360 Api V2

Figure 40. Procedure Heading Icon Version 1 Modificationdate 1701011667360 Api V2

Figure 41. Procedure Heading Icon Version 1 Modificationdate 1701011667360 Api V2

Figure 42. Procedure Heading Icon Version 1 Modificationdate 1701011667360 Api V2

Figure 43. Sriov Live Migration Stage 2 Version 1 Modificationdate 1701011670127 Api V2

Figure 44. Image2020 7 26 14 25 6 Version 1 Modificationdate 1701011671707 Api V2

Figure 45. Image2020 7 26 14 26 25 Version 1 Modificationdate 1701011671947 Api V2

Figure 46. Image2020 7 26 14 27 26 Version 1 Modificationdate 1701011672243 Api V2

Figure 47. Image2020 7 26 14 28 39 Version 1 Modificationdate 1701011672583 Api V2

Figure 48. Image2020 7 26 14 30 13 Version 1 Modificationdate 1701011672930 Api V2

Figure 49. Image2020 7 26 14 33 10 Version 1 Modificationdate 1701011673187 Api V2

Figure 50. Image2020 7 26 14 34 7 Version 1 Modificationdate 1701011673527 Api V2

Figure 51. Image2020 7 26 14 34 18 Version 1 Modificationdate 1701011673810 Api V2

Figure 52. Image2020 7 26 14 38 28 Version 1 Modificationdate 1701011674230 Api V2

Figure 53. Image2020 7 26 14 39 14 Version 1 Modificationdate 1701011674927 Api V2

Figure 54. Image2020 7 26 14 39 27 Version 1 Modificationdate 1701011675277 Api V2

Figure 55. Procedure Heading Icon Version 1 Modificationdate 1701011677840 Api V2

Figure 56. Worddav336f9b6791fd85e08c8e6897697cd75b Version 1 Modificationdate 1701011678627 Api V2

Figure 57. Procedure Heading Icon Version 1 Modificationdate 1701011679947 Api V2

Figure 58. Procedure Heading Icon Version 1 Modificationdate 1701011679947 Api V2

Figure 59. Procedure Heading Icon Version 1 Modificationdate 1701011679947 Api V2

Figure 60. Procedure Heading Icon Version 1 Modificationdate 1701011682317 Api V2

Figure 61. Procedure Heading Icon Version 1 Modificationdate 1701011682317 Api V2

Figure 62. Procedure Heading Icon Version 1 Modificationdate 1701011682317 Api V2

Figure 63. Procedure Heading Icon Version 1 Modificationdate 1701011682317 Api V2

Figure 64. Procedure Heading Icon Version 1 Modificationdate 1701011682317 Api V2

Figure 65. Procedure Heading Icon Version 1 Modificationdate 1701011682317 Api V2

Figure 66. Procedure Heading Icon Version 1 Modificationdate 1701011682317 Api V2

Figure 67. Procedure Heading Icon Version 1 Modificationdate 1701011682317 Api V2

Figure 68. Procedure Heading Icon Version 1 Modificationdate 1701011682317 Api V2

Figure 69. Procedure Heading Icon Version 1 Modificationdate 1701011682317 Api V2

Figure 70. Procedure Heading Icon Version 1 Modificationdate 1701011682317 Api V2

Figure 71. Procedure Heading Icon Version 1 Modificationdate 1701011682317 Api V2

Figure 72. Procedure Heading Icon Version 1 Modificationdate 1701011682317 Api V2

Figure 73. Procedure Heading Icon Version 1 Modificationdate 1701011682317 Api V2

Figure 74. Procedure Heading Icon Version 1 Modificationdate 1701011682317 Api V2

Figure 75. Procedure Heading Icon Version 1 Modificationdate 1701011682317 Api V2

Figure 76. Procedure Heading Icon Version 1 Modificationdate 1701011682317 Api V2

Figure 77. Procedure Heading Icon Version 1 Modificationdate 1701011682317 Api V2

Figure 78. Procedure Heading Icon Version 1 Modificationdate 1701011682317 Api V2

Figure 79. Procedure Heading Icon Version 1 Modificationdate 1701011682317 Api V2

Figure 80. Procedure Heading Icon Version 1 Modificationdate 1701011682317 Api V2

Figure 81. Procedure Heading Icon Version 1 Modificationdate 1701011682317 Api V2

Figure 82. Procedure Heading Icon Version 1 Modificationdate 1701011682317 Api V2

Fig	gure	83.	Proce	dure	Headi	ng Icon	Versi	on 1	Мс	bdif	ica	tio	nd	ate	2
17	0101	168	32317	′ Api V	/2										

Figure 84. Procedure Heading Icon Version 1 Modificationdate 1701011684367 Api V2

#### Overview

NVIDIA® OpenFabrics Enterprise Distribution for Linux (MLNX\_OFED) is a single Virtual Protocol Interconnect (VPI) software stack that operates across all NVIDIA network adapter solutions.

NVIDIA OFED (MLNX\_OFED) is an NVIDIA-tested and packaged version of OFED and supports two interconnect types using the same RDMA (remote DMA) and kernel bypass APIs called OFED verbs—InfiniBand and Ethernet. Up to 400Gb/s InfiniBand and RoCE (based on the RDMA over Converged Ethernet standard) over 10/25/40/50/100/200/400Gb/s are supported with OFED to enable OEMs and System Integrators to meet the needs of end users in the said markets.

Further information on this product can be found in the following MLNX\_OFED documents:

- <u>Release Notes</u>
- User Manual

#### Software Download

Please visit <u>nvidia.com/en-us/networking</u> Products Software InfiniBand Drivers <u>NVIDIA MLNX\_OFED</u>

#### **Document Revision History**

For the list of changes made to the User Manual, refer to User Manual Revision History.

For the list of changes made to the Release Notes, refer to <u>Release Notes History</u>.

## **Release Notes**

### j Note

This is a long-term support (LTS) release. LTS is the practice of maintaining a software product for an extended period of time (up to three years) to help increase product stability. LTS releases include bug fixes and security patches.

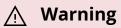
This LTS version should be used by customers who would like to utilize ConnectX-4 adapter cards and above and keep using sable 5.8-x deployment while getting the following:

- Critical bug fixes
- Support for new major operating systems

For other use cases, it is recommended to use the latest 5.x version.

#### **Release Notes Update History**

Version	Date	Description
5.8-3.0.7.0	July 9, 2023	Third update of 5.8 LTS branch.



As of MLNX\_OFED version v5.1-0.6.6.0, the following are no longer supported.

- ConnectX-3
- ConnectX-3 Pro

- Connect-IB
- RDMA experimental verbs libraries (mlnx\_lib)

To utilize the above devices/libraries, refer to version 4.9 long-term support (LTS).

Release Notes contain the following sections:

- General Support
- Changes and New Features
- Bug Fixes in This Version
- Known Issues

#### **Supported NIC Speeds**

The Linux Driver operates across all NVIDIA network adapter solutions supporting the following uplinks to servers:

Uplink/Adapter Card	Driver Name	Uplink Speed
BlueField-2	mlx5	<ul> <li>InfiniBand: SDR, FDR, EDR, HDR</li> <li>Ethernet: 1GbE, 10GbE, 25GbE, 40GbE, 50GbE<sup>2</sup>, 100GbE<sup>2</sup></li> </ul>
BlueField	*	<ul> <li>InfiniBand: SDR, QDR, FDR, FDR10, EDR</li> <li>Ethernet: 1GbE, 10GbE, 25GbE, 40GbE, 50GbE, 100GbE</li> </ul>
ConnectX-7		<ul> <li>InfiniBand: EDR, HDR100, HDR, NDR200, NDR</li> <li>Ethernet: 1GbE, 10GbE, 25GbE, 40GbE, 50GbE<sup>2</sup>, 100GbE<sup>2</sup>, 200GbE <sup>3</sup>, 400GbE</li> </ul>

Uplink/Adapter Card	Driver Name	Uplink Speed
ConnectX-6 Lx		• Ethernet: 1GbE, 10GbE, 25GbE, 40GbE, 50GbE <sup>2</sup>
ConnectX-6 Dx	-	<ul> <li>Ethernet: 10GbE, 25GbE, 40GbE, 50GbE<sup>2</sup>, 100GbE<sup>2</sup>, 200GbE<sup>2</sup></li> </ul>
ConnectX-6	-	<ul> <li>InfiniBand: SDR, FDR, EDR, HDR</li> <li>Ethernet: 10GbE, 25GbE, 40GbE, 50GbE<sup>2</sup>, 100GbE<sup>2</sup>, 200GbE<sup>2</sup></li> </ul>
ConnectX- 5/ConnectX-5 Ex		<ul> <li>InfiniBand: SDR, QDR, FDR, FDR10, EDR</li> <li>Ethernet: 1GbE, 10GbE, 25GbE, 40GbE, 50GbE, 100GbE</li> </ul>
ConnectX-4 Lx	-	• Ethernet: 1GbE, 10GbE, 25GbE, 40GbE, 50GbE
ConnectX-4		<ul> <li>InfiniBand: SDR, QDR, FDR, FDR10, EDR</li> <li>Ethernet: 1GbE, 10GbE, 25GbE, 40GbE, 50GbE, 56GbE<sup>1</sup>, 100GbE</li> </ul>

- 1. 56GbE is an NVIDIA proprietary link speed and can be achieved while connecting an NVIDIA adapter card to NVIDIA SX10XX switch series or when connecting an NVIDIA adapter card to another NVIDIA adapter card.
- 2. Speed that supports both NRZ and PAM4 modes in Force mode and Auto-Negotiation mode.
- 3. Speed that supports PAM4 mode only.

#### Package Contents

Package	Revision	Licenses
clusterkit	1.8.428-1.58307	BSD
dapl	2.1.10.1.mlnx-OFED.4.9.0.1.5.58307	Dual GPL/BSD/CPL

Package	Revision	Licenses
dpcp	1.1.37-1.58307	BSD-3-Clause
dump_pr	1.0- 5.13.0.MLNX20221016.gac314ef.583 07	GPLv2 or BSD
hcoll	4.8.3220-1.58307	Proprietary
ibdump	6.0.0-1.58307	BSD2+GPL2
ibsim	0.10-1.58307	GPLv2 or BSD
ibutils2	2.1.1- 0.156.MLNX20221016.g4aceb16.583 07	Mellanox Confidential and Proprietary
iser	5.8-OFED.5.8.3.0.4.1	GPLv2
isert	5.8-OFED.5.8.3.0.4.1	GPLv2
kernel-mft	4.22.1-307	Dual BSD/GPL
knem	1.1.4.90mlnx2-OFED.23.07.0.2.2.1	BSD and GPLv2
libvma	9.7.2-1	GPLv2 or BSD
libxlio	2.0.7-1	GPLv2 or BSD
mlnx-en	5.8-3.0.7.0.g65e3aec	GPLv2
mlnx-ethtool	5.18-1.58307	GPL
mlnx-iproute2	5.19.0-1.58307	GPL
mlnx-nfsrdma	5.8-OFED.5.8.3.0.4.1	GPLv2
mlnx-nvme	5.8-OFED.5.8.3.0.4.1	GPLv2
mlnx-ofa_kernel	5.8-OFED.5.8.3.0.7.1	GPLv2
mlnx-tools	5.8.0-1.lts.58307	GPLv2
mlx-steering- dump	1.0.0-0.58307	GPLv2
mpi-selector	1.0.3-1.58307	BSD
mpitests	3.2.20-de56b6b.58307	BSD
mstflint	4.16.1-2.58307	GPL/BSD

Package	Revision	Licenses
multiperf	3.0-3.0.58307	BSD 3-Clause, GPL v2 or later
ofed-docs	5.8-OFED.5.8.3.0.7	GPL/BSD
ofed-scripts	5.8-OFED.5.8.3.0.7	GPL/BSD
openmpi	4.1.5a1-1.58307	BSD
opensm	5.13.0.MLNX20221016.10d3954- 0.1.58307	GPLv2 or BSD
openvswitch	2.17.2-1.58307	ASL 2.0 and LGPLv2+ and SISSL
perftest	4.5-0.18.gfcddfe0.58307	BSD 3-Clause, GPL v2 or later
rdma-core	58mlnx43-1.58307	GPLv2 or BSD
rshim	2.0.6-18.g955dbef	GPLv2
sharp	3.1.1.MLNX20221122.c93d7550- 1.58307	Proprietary
sockperf	3.10-0.git5ebd327da983.58307	BSD
srp	5.8-OFED.5.8.3.0.4.1	GPLv2
ucx	1.14.0-1.58307	BSD
xpmem	2.6.4-1.58307	GPLv2 and LGPLv2.1

## **General Support**

Supported Operating Systems

Operating System	Archit ecture	Default Kernel Version (Primary)/ Tested with Kernel Version (Community)	OS Supp ort Mod el	ASAP 2 OVS- Kern el SR- IOV	AS AP 2 OV S- DP DK SR- IO V	NFSo RDM A	N V M e	GPU Direc t Stor age (GDS )	UC X- CU DA Ver sio n	N E O - H o st
ALIOS7.2	AArch 64	4.19.48- 006.ali4000.alios7.a arch64	Prim ary	⊗	8	8	8	8	8	8
Alma 8.5	x86_6 4	4.18.0- 348.12.2.EL8_5.X86_ 64	Com muni ty	⊗	8	8	8	⊗	8	8
Anolis OS	AArch 64	4.18.0- 348.2.1.AN8_4.AARC H64	Com muni ty	⊗	8	8	8	8	8	8
8.4	x86_6 4	4.18.0- 305.AN8.X86_64	Com muni ty	⊗	8	8	8	8	8	8
BCLINUX21. 10SP2	AArch 64	4.19.90- 2107.6.0.0098.oe1.b clinux.aarch64	Prim ary	8	8	8	8	8	8	8
	AArch 64		Com muni ty	⊗	8	8	8	8	8	8
BCLINUX8.1	x86_6 4	4.19.0- 193.1.3.el8.bclinux.x 86_64	Com muni ty	⊗	8	8	8	8	8	8
BCLINUX8.2	x86_6 4	4.19.0- 240.23.11.el8_2.bcli nux.x86_64	Prim ary	⊗	8	8	8	8	8	8
CentOS Stream v8	AArch 64	4.18.0- 499.el8.aarch64	Com muni	8	8	8	8	8	8	8

			ty							
	x86_6 4	4.18.0- 499.el8.x86_64	Com muni ty	8	8	8	8	8	8	8
CentOS	AArch 64	5.14.0- 331.el9.aarch64	Com muni ty	8	8	8	8	8	8	8
Stream v9	x86_6 4	5.14.0- 331.el9.x86_64	Com muni ty	8	8	8	8	8	8	8
CTYUNOS2.	AArch 64	4.19.90- 2102.2.0.0062.ctl2.a arch64	Prim ary	8	8	8	8	8	8	8
0	x86_6 4	4.19.90- 2102.2.0.0062.ctl2.x 86_64	Prim ary	8	8	8	8	8	8	8
Debiev 10.0	AArch 64	4.19.0-14-arm64	Prim ary	8	8	8	8	8	8	8
Debian10.8	x86_6 4	4.19.0-14-amd64	Prim ary	8	8	8	8	8	8	8
Debian10.9	x86_6 4	4.19.0-16-amd64	Prim ary	•	8	8		8	8	8
Debien11.2	AArch 64	5.10.0-13-arm64	Prim ary	•	8	8		8	8	8
Debian11.3	x86_6 4	5.10.0-13-amd64	Prim ary	•	8	8	•	⊗	8	8
Debian0 12	AArch 64	4.9.0-13-arm64	Prim ary	⊗	8	⊗	8	⊗	8	8
	x86_6 4	4.9.0-13-amd64	Prim ary	8	8	8	8	⊗	8	8
EulerOS2.0s p8	AArch 64	4.19.36- vhulk1907.1.0.h748. eulerosv2r8.aarch6 4	Com muni ty	8	8	8	8	8	8	8

EulerOS2.0s	AArch 64	4.19.90- vhulk2110.1.0.h860. eulerosv2r10.aarch 64	Prim ary	8	8	8	8	8	8	8
p10	x86_6 4	4.18.0- 147.5.2.4.h694.eule rosv2r10.x86_64	Prim ary	8	8	8	8	8	8	8
EulerOS2.0s	AArch 64	5.10.0- 60.18.0.50.h323.eul erosv2r11.aarch64	Prim ary	8	8	8	8	8	8	8
p11	x86_6 4	5.10.0- 60.18.0.50.h323.eul erosv2r11.x86_64	Prim ary	8	8	8	8	8	8	8
EulerOS2.0s	AArch 64	4.19.90- vhulk2006.2.0.h171. eulerosv2r9.aarch6 4	Prim ary	8	8	8	8	8	8	8
p9	x86_6 4	4.18.0- 147.5.1.0.h269.eule rosv2r9.x86_64	Prim ary	8	8	8	8	8	8	8
Fedora 35	x86_6 4	5.16.8- 200.fc35.x86_64	Com muni ty	8	8	8	8	8	8	8
	AArch 64	4.19.90- 17.ky10.aarch64	Prim ary	8	8	8	8	◙	8	8
KYLIN10	x86_6 4	4.19.90- 17.ky10.x86_64	Prim ary	8	8	8	8	0	8	8
	AArch 64	4.19.90- 24.4.v2101.ky10.aar ch64	Prim ary	⊗	8	8	8	⊗	8	8
KYLIN10SP2	x86_6 4	4.19.90- 24.4.v2101.ky10.x86 _64	Prim ary	0	8	8	⊗	8	∞	0
KYLIN10SP3	AArch 64	4.19.90- 52.15.v2207.ky10.aa	Prim ary	8	8	8	8	8	8	8

		rch64								
	x86_6 4	4.19.90- 52.15.v2207.ky10.x8 6_64	Prim ary	0	8	8	8	8	8	•
Oracle Linux 7.9	x86_6 4	5.4.17- 2011.6.2.el7uek.x86 _64	Prim ary	0	8	8	8	8	8	⊗
Oracle Linux 8.4	x86_6 4	5.4.17- 2102.201.3.el8uek.x 86_64	Prim ary	0	8	8	8	8	8	
Oracle Linux 8.6	x86_6 4	5.4.17- 2136.307.3.1.el8uek .x86_64	Prim ary	0	8	8	8	8	8	8
Oracle Linux 9.0	x86_6 4	5.15.0- 0.30.19.el9uek.x86_ 64	Prim ary	8	8	8	8	8	8	8
	AArch 64	-	Com muni ty	8	8	8	8	8	8	
OpenSUSE 15.3	ppc64 le	-	Com muni ty	8	8	8	8	8	8	8
	x86_6 4	5.3.18- 150300.59.43- DEFAULT	Com muni ty	8	8	8	8	8	8	8
OPENEULER	AArch 64	4.19.90- 2112.8.0.0131.oe1.a arch64	Prim ary	8	8	8	8	8	8	8
20.03SP3 x	x86_6 4	4.19.90- 2112.8.0.0131.oe1.x 86_64	Prim ary	8	8	8	8	8	8	8
OPENEULER 22.03	AArch 64	5.10.0- 60.18.0.50.oe2203.a arch64	Prim ary	8	⊗	⊗	8	8	⊗	8

	x86_6 4	5.10.0- 60.18.0.50.oe2203.x 86_64	Prim ary	8	⊗	⊗	⊗	⊗	∞	⊗
Photon OS 3.0	x86_6 4	4.19.225-3.ph3	Com muni ty	8	8	8	8	8	8	8
RHEL/CentO S7.2	x86_6 4	3.10.0- 327.el7.x86_64	Prim ary	8	8	8		8	11. 7	8
	ppc64	3.10.0- 693.el7.ppc64	Prim ary	•	•	8	•	8	8	0
RHEL/CentO S7.4	ppc64 le	3.10.0- 693.el7.ppc64le	Prim ary	0	•	8		⊗	8	0
	x86_6 4	3.10.0- 693.el7.x86_64	Prim ary	0	•	8	•	8	11. 7	0
	ppc64	3.10.0- 957.el7.ppc64	Prim ary	0	•	8		∞	8	0
RHEL/CentO S7.6	ppc64 le	3.10.0- 957.el7.ppc64le	Prim ary	0	•	8		8	8	0
	x86_6 4	3.10.0- 957.el7.x86_64	Prim ary	0	•	•	•	8	11. 7	0
RHEL/CentO	aarch 64	4.14.0- 115.el7a.aarch64	Com muni ty	0	•	8	0	8	8	0
S7.6alternat e	ppc64 le	4.14.0- 115.el7a.ppc64le	Com muni ty	•	⊘	8	•	8	8	0
RHEL/CentO S7.7	x86_6 4	3.10.0- 1062.el7.x86_64	Prim ary	•	•	8	8	8	11. 7	◙
RHEL/CentO S7.8	ppc64	3.10.0- 1127.el7.ppc64	Prim ary	0	•	8	0	⊗	8	0
	ppc64 le	3.10.0- 1127.el7.ppc64le	Prim ary	•	•	⊗	0	8	8	0

	x86_6 4	3.10.0- 1127.el7.x86_64	Prim ary	◙				8	11. 7	⊘
	ppc64	3.10.0- 1160.el7.ppc64	Prim ary	•	•	8	0	8	8	0
RHEL/CentO S7.9	ppc64 le	3.10.0- 1160.el7.ppc64le	Prim ary	•	•	8	Ø	⊗	8	0
	x86_6 4	3.10.0- 1160.el7.x86_64	Prim ary	•	•	•	⊘	⊗	11. 7	0
	AArch 64	4.18.0- 80.el8.aarch64	Prim ary	•	•	8	⊗	•	11. 7	0
RHEL/CentO S8.0	ppc64 le	4.18.0- 80.el8.ppc64le	Prim ary	0	•	8	⊗	◙	8	0
	x86_6 4	4.18.0-80.el8.x86_64	Prim ary	0	•	8	8	•	11. 7	0
	AArch 64	4.18.0- 147.el8.aarch64	Prim ary	0	•	8	8	•	11. 7	0
RHEL/CentO S8.1	ppc64 le	4.18.0- 147.el8.ppc64le	Prim ary	•	•	8	8	•	8	0
	x86_6 4	4.18.0- 147.el8.x86_64	Prim ary	•	•	8	8	•	11. 7	0
	AArch 64	4.18.0- 193.el8.aarch64	Prim ary	•	•	8	Ø	•	11. 7	0
RHEL/CentO S8.2	ppc64 le	4.18.0- 193.el8.ppc64le	Prim ary	•	•	8	•	•	8	0
	x86_6 4	4.18.0- 193.el8.x86_64	Prim ary	•	•	•	•	•	11. 7	0
	AArch 64	4.18.0- 240.el8.aarch64	Prim ary	•	•	8	8	•	11. 7	0
RHEL/CentO S8.3	ppc64 le	4.18.0- 240.el8.ppc64le	Prim ary	•	•	8	8	•	8	0
	x86_6 4	4.18.0- 240.el8.x86_64	Prim ary	Ø		8	⊗	⊘	11. 7	0

	AArch 64	4.18.0- 305.el8.aarch64	Prim ary	0		⊗	0	⊘	11. 7	0
RHEL/CentO S8.4	ppc64 le	4.18.0- 305.el8.ppc64le	Prim ary	•		8	•	•	8	0
	x86_6 4	4.18.0- 305.el8.x86_64	Prim ary	⊘			•	•	11. 7	0
	AArch 64	4.18.0- 348.el8.aarch64	Prim ary	⊘		8	•	•	11. 7	0
RHEL/CentO S/Rocky8.5	ppc64 le	4.18.0- 348.el8.ppc64le	Prim ary	•		8	•	•	8	•
	x86_6 4	4.18.0- 348.el8.x86_64	Prim ary	•	•	•	•	•	11. 7	•
	AArch 64	4.18.0- 372.41.1.el8_6.aarc h64	Prim ary	Ø	8	⊗	0	0	11. 7	0
RHEL/Rocky 8.6	ppc64 le	4.18.0- 372.41.1.el8_6.ppc6 4le	Prim ary	Ø	8	8	•	•	8	•
	x86_6 4	4.18.0- 372.41.1.el8_6.x86_ 64	Prim ary	⊘	8	•	⊘	•	11. 7	0
	AArch 64	4.18.0- 425.14.1.el8_7.aarc h64	Prim ary	•	8	8	•	•	11. 7	0
RHEL/Rocky 8.7	ppc64 le	4.18.0- 425.14.1.el8_7.ppc6 4le	Prim ary	•	8	8	•	•	8	•
	x86_6 4	4.18.0- 425.14.1.el8_7.x86_ 64	Prim ary	Ø	8	0	0	0	11. 7	0
RHEL/Rocky 8.8	AArch 64	4.18.0- 477.10.1.el8_8.aarc h64	Prim ary	•	8	8	•	•	11. 7	•

	ppc64 le	4.18.0- 477.10.1.el8_8.ppc6 4le	Prim ary	•	8	8	⊘	0	8	•
	x86_6 4	4.18.0- 477.10.1.el8_8.x86_ 64	Prim ary	0	8	0	•	0	11. 7	•
	AArch 64	5.14.0- 70.46.1.el9_0.aarch 64	Prim ary	0	8	8	0	0	11. 7	8
RHEL/Rocky 9.0	ppc64 le	5.14.0- 70.46.1.el9_0.ppc64l e	Prim ary	0	8	8	•	0	8	8
	x86_6 4	5.14.0- 70.46.1.el9_0.x86_6 4	Prim ary	0	8	0	•	0	11. 7	8
	AArch 64	5.14.0- 162.19.1.el9_1.aarc h64	Prim ary	0	8	8	•	0	11. 7	8
RHEL/Rocky 9.1	ppc64 le	5.14.0- 162.19.1.el9_1.ppc6 4le	Prim ary	•	8	8	•	0	8	8
	x86_6 4	5.14.0- 162.19.1.el9_1.x86_ 64	Prim ary	0	8	0	0	0	11. 7	8
	AArch 64	5.14.0- 284.11.1.el9_2.aarc h64	Prim ary	0	8	⊗	0	0	11. 7	8
RHEL/Rocky 9.2	ppc64 le	5.14.0- 284.11.1.el9_2.ppc6 4le	Prim ary	Ø	8	8	0	0	8	8
	x86_6 4	5.14.0- 284.11.1.el9_2.x86_ 64	Prim ary	Ø	8	0	0	0	11. 7	8
SLES12SP2	x86_6 4	4.4.21-69-default	Com muni	8	8	8	8	8	8	8

			ty							
	ppc64 le	4.4.73-5-default	Com muni ty	8	8	⊗	⊗	⊗	8	0
SLES12SP3	x86_6 4	4.4.73-5-default	Com muni ty	8	8	8	8	8	8	0
	AArch 64	4.12.14-94.41- default	Com muni ty	0	8	8	0	8	8	0
SLES12SP4	ppc64 le	4.12.14-94.41- default	Com muni ty	0	8	8	0	8	8	0
	x86_6 4	4.12.14-94.41- default	Com muni ty	0	8	8	0	8	⊗	0
	AArch 64	4.12.14-120-default	Prim ary	0	8	0		∞	8	0
SLES12SP5	ppc64 le	4.12.14-120-default	Prim ary	•	8	•		8	8	0
	x86_6 4	4.12.14-120-default	Prim ary	•	8			8	8	⊘
	AArch 64	5.3.18-22-default	Prim ary	•	•	⊘		8	8	⊘
SLES15SP2	ppc64 le	5.3.18-22-default	Prim ary	•	•	⊘		8	8	⊘
	x86_6 4	5.3.18-22-default	Prim ary	•	•	•		8	8	⊘
SLES15SP3	AArch 64	5.3.18-57-default	Prim ary	•	8	⊘		8	8	0
	ppc64 le	5.3.18-57-default	Prim ary	•	8			8	8	0
	x86_6	5.3.18-57-default	Prim	•	8			8	8	

	4		ary							
	AArch 64	5.14.21-150400.22- default	Prim ary	•	⊗		•	⊗	8	8
SLES15SP4	ppc64 le	5.14.21-150400.22- default	Prim ary	•	8		•	⊗	8	8
	x86_6 4	5.14.21-150400.22- default	Prim ary	•	8	•	•	8	8	8
	AArch 64	5.14.21-150500.53- default	Prim ary	•	8	•	•	8	8	8
SLES15SP5	ppc64 le	5.14.21-150500.53- default	Prim ary	0	8			8	∞	8
	x86_6 4	5.14.21-150500.53- default	Prim ary	•	8	•	0	8	8	8
Ubuntu16.0	ppc64 le	4.4.0-21-generic	Com muni ty	8	8	8	8	8	8	8
4	x86_6 4	4.4.0-21-generic	Com muni ty	8	8	⊗	8	8	8	8
	AArch 64	4.15.0-20-generic	Prim ary	•	⊘		•	•	11. 6	0
Ubuntu18.0 4	ppc64 le	4.15.0-20-generic	Prim ary	•	⊘		•	•	8	0
	x86_6 4	4.15.0-20-generic	Prim ary	•	•		•	•	11. 6	0
	AArch 64	5.4.0-26-generic	Prim ary	•	•		•	•	11. 7	0
Ubuntu20.0 4	ppc64 le	5.4.0-26-generic	Prim ary	•			0	•	8	0
	x86_6 4	5.4.0-26-generic	Prim ary	•			•	•	11. 7	0
Ubuntu22.0 4	AArch 64	5.15.0-25-generic	Prim ary	•	⊗		0	•	11. 7	8

	ppc64 le	5.15.0-25-generic	Prim ary	⊘	⊗		⊘	⊘	8	⊗
	x86_6 4	5.15.0-25-generic	Prim ary	•	8		•	•	11. 7	⊗
Ubuntu22.1 0	x86_6 4	5.19.0-15-generic	Prim ary	•	⊗	⊘	0	⊗	8	⊗
UOS20.1020	AArch 64	4.19.90- 2109.1.0.0108.up2.u el20.aarch64	Prim ary	8	8	⊗	⊗	⊗	8	8
00320.1020	x86_6 4	4.19.90- 2109.1.0.0108.up2.u el20.x86_64	Prim ary	8	8	8	8	8	8	8
UOS20.1040	AArch 64	4.19.0-arm64-server	Prim ary	8	8	8	8	8	8	⊗
00320.1040	x86_6 4	4.19.0-server- amd64	Prim ary	⊗	⊗	⊗	8	⊗	8	⊗
Citrix XenServer Host7.1	x86_6 4	4.4.0+2	Prim ary	8	⊗	⊗	⊗	⊗	8	⊗
Citrix XenServer Host8.2	x86_6 4	4.19.0+1	Prim ary	8	8	8	8	8	8	8
	AArch 64	6.0	Prim ary	8	8	•	•	8	8	8
Kernel 6.0	ppc64 le	6.0	Prim ary	8	8	•	•	8	8	⊗
	x86_6 4	6.0	Prim ary	⊗	8		0	⊗	8	8

#### <u>∧</u> Warning

- 32 bit platforms are no longer supported in MLNX\_OFED
- For RPM-based distributions, to install OFED on a different kernel, create a new ISO image using mlnx\_add\_kernel\_support.sh script (see the MLNX\_OFED User Manual for instructions)
- Upgrading MLNX\_OFED on a cluster requires upgrading all of its nodes to the newest version as well
- If using MLNX\_OFED 4.9 LTS with MLNX\_OFED 5.x with upstream verbs, MLNX\_OFED 4.9 must be installed with --upstream-libs flag so the verbs libraries match.
- A combination of 4.9 LTS default verbs and MOFED 5.x upstream verbs is not supported.
- All operating systems listed above are fully supported in Paravirtualized and SR-IOV environments with Linux KVM Hypervisor

#### **Upgrade/Downgrade Matrix**

This section reflects which versions were tested and verified for upgrade and downgrade.

Target Version	Versions Verified for Upgrade/Downgrade	Release Type	Release Date
	5.8-2.0.3.0	GA-LTS- Update #2	February 2023
5.8-3.0.7.0 GA-LTS-	5.8- 1.0.1.1	GA-LTS	October 2022
Update (June 2023 Update #3)	5.7-1.0.2.0	GA	July 2022
	5.4-3.6.8.1	GA-LTS- Update	Novemer 2022

## MLNX\_OFED Version Interoperability

This section reflects which versions were tested and verified for multi-version environments.

Target Version	Verified OFED Version Interoperability	Release Type	Release Date
5.8-3.0.7.0 GA-LTS- Update (June 2023 Update #3)	5.8-2.0.3.0	GA-LTS- Update #2	February 2023

### **Supported Non-Linux Virtual Machines**

The following are the supported non-Linux Virtual Machines in this current version:

NIC	Windows Virtual Machine Type	Minimal WinOF Version	Protocol
ConnectX-4	Windows 2012 R2 DC	MLNX_WinOF2 2.50	IB, IPoIB, ETH
ConnectX-4 Lx	Windows 2016 DC	MLNX_WinOF2 2.50	IB, IPoIB, ETH
ConnectX-5 family	All Windows server	MLNX_WinOF2 2.50	IPoIB, ETH
ConnectX-6 family	editions	MLNX_WinOF2 2.50	IPolB, ETH

# Support in ASAP2—Accelerated Switch and Packet Processing®

ASAP <sup>2</sup> Requirements	<ul> <li>iproute &gt;= 4.12 (for tc support)</li> <li>Upstream Open vSwitch &gt;= 2.8 for CentOS 7.2 NVIDIA openvswitch</li> </ul>
ASAP2-Supported Adapter Cards	<ul> <li>ConnectX-5</li> <li>ConnectX-6 Dx</li> <li>ConnectX-6 Lx</li> </ul>

### Lustre Versions Compatible with MLNX\_OFED

- Lustre 2.15.1
- Lustre 2.12.9

#### Hardware and Software Requirements

- Linux operating system
- Administrator privileges on your machine(s)
- Disk Space: 1GB

For the OFED Distribution to compile on your machine, some software packages of your operating system (OS) distribution are required.

To install the additional packages, run the following commands per OS:

Operating System	Required Packages Installation Command
RHEL/Oracl e Linux/Fedo ra	yum install perl pciutils python gcc-gfortran libxml2-python tcsh libnl.i686 libnl expat glib2 tcl libstdc++ bc tk gtk2 atk cairo numactl pkgconfig ethtool lsof
XenServer	yum install perl pciutils python libxml2-python libnl expat glib2 tcl bc libstdc++ tk pkgconfig ethtool
SLES 12	zypper install pkg-config expat libstdc++6 libglib-2_0-0 lib- gtk-2_0-0 tcl libcairo2 tcsh python bc pciutils libatk-1_0-0 tk python-libxml2 lsof libnl3-200 ethtool lsof
SLES 15	python ethtool libatk-1_0-0 python2-libxml2-python tcsh lib- stdc++6-devel-gcc7 libgtk-2_0-0 tcl libopenssl1_1 libnl3-200 make libcairo2 expat libmnl0 insserv-compat pciutils lsof lib-glib-2_0-0 pkg-config tk
Ubuntu/De bian	apt-get install perl dpkg autotools-dev autoconf libtool auto- make1.10 automake m4 dkms debhelper tcl tcl8.4 chrpath swig graphviz tcl-dev tcl8.4-dev tk-dev tk8.4-dev bison flex dpatch zlib1g-dev curl libcurl4-gnutls-dev python-libxml2 libvirt-bin libvirt0 libnl-dev libglib2.0-dev libgfortran3 automake m4 pkg-config libnuma logrotate ethtool lsof

### **Supported NIC Firmware Versions**

#### <u>∧</u> Warning

As of version 5.1, ConnectX-3, ConnectX-3 Pro or Connect-IB adapter cards are no longer supported. To work with a version that supports these adapter cards, please refer to version 4.9 long-term support (LTS).

This current version is tested with the following NVIDIA adapter card firmware versions:

Adapter Card	Bundled Firmware Version	Additional Supported Firmware Version
BlueField®-2	24.35.3006	24.35.2000
BlueField	18.33.1048	N/A
ConnectX-7	28.35.3006	28.35.2000
ConnectX-6 Lx	26.35.3006	26.35.2000
ConnectX-6 Dx	22.35.3006	22.35.2302 (It is recommended to upgrade to this firmware version becasue it improves physical-layer performace. For further information, see the <u>firmware</u> <u>release notes</u> .)
ConnectX-6	20.35.3006	20.35.2000
ConnectX-5/ConnectX-5 Ex	16.35.3006	16.35.2000
ConnectX-4 Lx	14.32.1010	N/A
ConnectX-4	12.28.2006	N/A

For the official firmware versions, please see <u>https://www.nvidia.com/en-us/networking/</u> Support Support <u>Firmware Download</u>.

### **Unsupported Functionalities/Features/NICs**

The following are the unsupported functionalities/features/NICs in the current version:

- ConnectX-2 adapter card
- ConnectX-3 adapter card
- ConnectX-3 Pro adapter card
- Connect-IB adapter card
- Soft-RoCE
- RDMA experimental verbs library (mlnx\_lib)
- CIFS (Common Internet File System) module installation.
- Relational Database Service (RDS)
- mthca InfiniBand driver
- Ethernet IPoIB (eIPoIB)

## **Changes and New Features**

#### **New Features**

The following are the new features and changes that were added in this version. The supported adapter cards are specified as follows:

Supported Cards	Description
All HCAs	Supported in the following adapter cards <u>unless specifically stated</u> <u>otherwise:</u> ConnectX-4 / ConnectX -4 Lx / ConnectX-5 / ConnectX-6 / ConnectX-6 Dx / ConnectX-6 Lx / ConnectX-7 / BlueField-2

Supported Cards	Description
ConnectX-6 Dx and above	Supported in the following adapter cards <u>unless specifically stated</u> <u>otherwise:</u> ConnectX-6 Dx / ConnectX-6 Lx / ConnectX-7 / BlueField-2
ConnectX-6 and above	Supported in the following adapter cards <b>unless specifically stated</b> <b>otherwise:</b> ConnectX-6 / ConnectX-6 Dx / ConnectX-6 Lx / ConnectX-7 / BlueField- 2
ConnectX-5 and above	Supported in the following adapter cards <u>unless specifically stated</u> <u>otherwise:</u> ConnectX-5 / ConnectX-6 / ConnectX-6 Dx / ConnectX-6 Lx / ConnectX- 7 / BlueField-2
ConnectX-4 and above	Supported in the following adapter cards <u>unless specifically stated</u> <u>otherwise:</u> ConnectX-4 / ConnectX -4 Lx / ConnectX-5 / ConnectX-6 / ConnectX-6 Dx / ConnectX-6 Lx / ConnectX-7 / BlueField-2

Feature/Cha nge	Description	
	5.8-3.0.7.0	
Operating Systems	<ul> <li>Added <u>support</u> for the following operating systems:</li> <li>RHEL 9.2</li> <li>RHEL 8.8</li> <li>SLES15-SP5</li> <li>KYLIN10-SP3</li> </ul>	
General	Bug fixes	
5.8-2.0.3.0		
General	<u>Bug fixes</u>	
5.8- 1.1.2.1		
General	Bug fixes	
5.8- 1.0.1.1		

Feature/Cha nge	Description
Remove Dependenc y Between SR-IOV and eSwitch Mode	[All HCAs] Removed dependency between SR-IOV and eSwitch mode. Currently, there are three eSwitch modes: none, legacy, and switchdev (non of which are the default mode). When disabling SR-IOV, the current eSwitch mode will be changed to none. This feature removes eSwitch mode none and also removes dependency between SR-IOV and eSwitch mode.
DevLink Parallel Command	[All HCAs] Added support for running DevLink commands in parallel on different DevLink devices is possible. For example, burning firmware on a few cards on the same host in parallel using DevLink API is now possible.
Graceful Shutdown of Parent and Page Supplier	[All HCAs] Set default graceful period values for functions based on their type. ECPFs will get graceful period of 3 minutes, PFs get 1 minute, and VFs/SFs get 30 seconds.
N Pulses Per Second (NPPS)	[ConnectX-6 Dx and above] Enhanced NPPS to allow setting a pulse period higher than 1 pulse per second and to allow setting the pulse width. If the width is unset, the driver implicitly sets it to half the given period (the width should be less than the pulse period). In this release, the pulse duration ranges between 65536 NS–524288 NS.
Remote Invalidate Option for MKeys	[All HCAs] Addded support for the option to enable remote invalidation when creating a new mkey. This way the rkey for a memory region can be changed frequently.
GPUDirect Over DMA- BUF	<ul> <li>[All HCAs] Added support for GPUDirect support over dma-buf. As such, using the new mechanism nv_peer_mem is no longer required. The following is required for dma-buf support:</li> <li>Linux kernel version 5.12 or later</li> <li>OpenRM version 515 or later</li> <li>Perftest support was added as well: Default option in perftest is without dmabuf. To run with this option, adduse_cuda_dmabuf in addition to use_cuda flag.</li> </ul>
Floating LID	[ConnectX-7] Added support for Floating LID (FLID) which can be used to identify a group of InfiniBand routers that allow communication with

Feature/Cha nge	Description
	another subnet's entity. With this feature, multiple routers can be used per destination so that adaptive routing is supported. The FLID feature needs support from components such as the host, the subnet manager, the router, and more. This feature is only supported on the host portion of the sysrem.
General	Bug fixes

For additional information on the new features, please refer to <u>MLNX\_OFED User Manual</u>.

### **Customer Affecting Changes**

Customer Affecting Change	Description
5.8-2.0.3.0	
Installation, ISO, RedHat	In order to address RHEL kernel symbol changes, starting from OFED version 5.8-2.0.3.0, ISO images for the following operating systems are built with the updated kernel versions as follows: OS Name Old Kernel New Kernel rhel8.6-aarch64 4.18.0- 372.41.1.el8_6.aarch64 rhel8.6-ppc64le 4.18.0- 372.41.1.el8_6.aarch64 rhel8.6-ppc64le 4.18.0- 372.41.1.el8_6.ppc64le rhel8.6-x86_64 4.18.0- 372.41.1.el8_6.x86_64 rhel8.7-aarch64 4.18.0-425.3.1.el8.aarch64 4.18.0- 425.14.1.el8_7.aarch64 rhel8.7-ppc64le 4.18.0- 425.14.1.el8_7.ppc64le

Customer Affecting Change	Description
	rhel8.7-x86_64 4.18.0-425.3.1.el8.x86_64 4.18.0- 425.14.1.el8_7.x86_64 rhel9.0-aarch64 5.14.0-70.13.1.el9_0.aarch64 5.14.0- 70.46.1.el9_0.aarch64 rhel9.0-ppc64le 5.14.0-70.13.1.el9_0.ppc64le 5.14.0- 70.46.1.el9_0.ppc64le rhel9.0-x86_64 5.14.0-70.13.1.el9_0.x86_64 5.14.0- 70.46.1.el9_0.x86_64 rhel9.1-aarch64 5.14.0-162.6.1.el9_1.aarch64 5.14.0- 162.19.1.el9_1.aarch64 rhel9.1-ppc64le 5.14.0-162.6.1.el9_1.ppc64le 5.14.0- 162.19.1.el9_1.ppc64le rhel9.1-x86_64 5.14.0-162.6.1.el9_1.x86_64 5.14.0- 162.19.1.el9_1.x86_64

#### **API Changes in MLNX\_OFED**

#### MLNX\_OFED Verbs API Migration

As of MLNX\_OFED v5.0 release (Q1 of the year 2020), MLNX\_OFED Verbs API have migrated from the legacy version of user space verbs libraries (libibervs, libmlx5, etc.) to the Upstream version rdma-core.

For the list of MLNX\_OFED verbs APIs that have been migrated, refer to <u>Migration to</u> <u>RDMA-Core document</u>.

## **Bug Fixes in This Version**

Below are the bugs fixed in this version. For a list of fixes previous version, see <u>Bug Fixes</u> <u>History</u>.

Internal Reference Number	Description
	<b>Description:</b> The driver conducted a recovery without considering whether the device is in teardown or probe flow, causing the kernel to crash.
3484175	Keywords: Core, Recovery
	Discovered in Release: 5.8- 1.0.1.1
	Fixed in Release: 5.8-3.0.7.0
	<b>Description:</b> High storage IO latency that occurred while establishing a large number of rdma_cm connections by setting the rdma_cm RoCE static rate to 0.
3440491	Keywords: RDMA, Static Rate
	Discovered in Release: 5.0-1.0.0.0
	Fixed in Release: 5.8-3.0.7.0
	<b>Description:</b> "rdma res show qp" returns an unexpected "Invalid argument" error when there's a large number of QPs.
3491146	Keywords: RDMA Tool, QP
	Discovered in Release: 5.4-3.1.0.0
	Fixed in Release: 5.8-3.0.7.0
	<b>Description:</b> A soft lockup causes call trace. Upgraded knem to support RHEL 8.7, to avoid this issue.
3428773	Keywords: Installation, knem, RHEL 8.7
	Discovered in Release: 5.8- 1.0.1.1
	Fixed in Release: 5.8-3.0.7.0
3485679	<b>Description:</b> In some systems with multiple ConnectX adapters, after loading the mlx5_core drivers, a system may hang in the

Internal Reference Number	Description
	middle of the boot process.
	Keywords: Installation, Boot, ConnectX Adapters
	Discovered in Release: 5.7-1.0.2.0
	<b>Fixed in Release</b> : 5.8-3.0.7.0
	<b>Description:</b> Reading tir-dir or indir-tir from Sysfs causes kernel to crash.
3440362	Keywords: Sysfs
	Discovered in Release: 5.8- 1.0.1.1
	<b>Fixed in Release</b> : 5.8-3.0.7.0
3432282	<b>Description:</b> On some occasions, when the active channel is paired with a remote Non-Uniform Memory Access (NUMA), PCI retransmission may occur due to lack of ordering. Added support for using Relaxed Ordering in VFs directly and in VFs assigned to QEMU. Relaxed Ordering improves performance on certain setups. Until now, it could be used only in PFs.
	Keywords: Performance, VF
	Discovered in Release: 5.8-2.0.3.0
	Fixed in Release: 5.8-3.0.7.0

Internal Reference Number	Description
	<b>Description:</b> If there are multiple encapsulations and not all neighbors are valid, the kernel will go into panic mode.
3344682	<b>Keywords:</b> ASAP <sup>2</sup> , Kernel Panic
	<b>Fixed in Release</b> : 5.8-2.0.3.0
3350185	<b>Description:</b> IRQ naming was incorrect for mlx5 interfaces. From now on, the IRQ naming on an inactive channel will be indexed from 0-(n-1).
	Keywords: Core, IRQ Naming

Internal Reference Number	Description
	Fixed in Release: 5.8-2.0.3.0
	<b>Description:</b> Changing traffic class via the sysfs while modifying QPs in parallel, causes a deadlock.
3333920	<b>Keywords:</b> RDMA, TC, Sysfs, QP
	<b>Fixed in Release</b> : 5.8-2.0.3.0

Internal Reference Number	Description
3253500	<b>Description:</b> The redundant freeing of a list item could lead to memory corruption, potentially causing the application to crash or incorrect traffic handling.
	Keywords: Steering, Memory Corruption, List, Pattern/Argument
	<b>Fixed in Release</b> : 5.8- 1.1.2.1
3214161	<b>Description:</b> The knem-dkms package explicitly requires GCC to build the knem driver (at install times). Under some circumstances, on Debian systems, the apt install method may result in a system that has only gcc- <version> (e.g., gcc-10) installed.</version>
	Keywords: Installation, Debian, GCC
	<b>Fixed in Release</b> : 5.8- 1.1.2.1
3230613	<b>Description:</b> Installing MLNX_OFED_LINUX on an Ubuntu system with CUDA (version < 11.6) may result in an automatic installation of the ucx-cuda package that will fail with an error message in the log file ucx-cuda.debinstall.log about missing dependencies.
	Keywords: Installation, Ubuntu, CUDA
	<b>Fixed in Release</b> : 5.8- 1.1.2.1
3235521	<b>Description:</b> The host driver probe did not check whether there are existing SFs which are present in the device, causing the host driver to not recreate those SFs.
	Keywords: Core, Scalable Functions

Internal Reference Number	Description
	<b>Fixed in Release</b> : 5.8- 1.1.2.1
	<b>Description:</b> If there are multiple encapsulations and not all neighbors are valid, the kernel will go into panic mode.
3228357	<b>Keywords:</b> ASAP <sup>2</sup> , Encapsulation
	Discovered in Release: 5.5-1.0.3.2, 5.7-1.0.2.0
	<b>Fixed in Release</b> : 5.8- 1.1.2.1
3232445	<b>Description:</b> When using BlueField with old kernels, multiple OVS meter do not work.
	<b>Keywords:</b> ASAP <sup>2</sup> , BlueField, Meter, OVS, Offload
	<b>Fixed in Release</b> : 5.8- 1.1.2.1

Internal Reference Number	Description
3234066	<b>Description:</b> When configuring IPsec full offload, after sending traffic for approximately 30 minutes, the traffic stops at some point and the connection gets lost.
	Keywords: Steering, SMFS, Matcher Disconnect
	Fixed in Release: 5.8- 1.0.1.1
3179535	<b>Description:</b> SMFS will try to merge flow rules with the same matching criteria (as they share the same matcher) into one multi-destination rule. If merging fails, the matcher is disconnected by mistake.
	Keywords: Steering, SMFS, Matcher Disconnect
	Fixed in Release: 5.8- 1.0.1.1
3214198	<b>Description:</b> ibv_reg_mr for huge pages was optimized in kernel >= 5.12
	Keywords: RDMA, ibv_reg_mr

Internal Reference Number	Description
	Discovered in Release: 5.7-1.0.2.0
	Fixed in Release: 5.8- 1.0.1.1
	<b>Description:</b> Moving to SwitchDev mode while deleting namespace over Linux-6.0 can sometimes cause a deadlock.
2984134	Keywords: RDMA, SwitchDev
	Discovered in Release: 5.5-1.0.3.2
	<b>Fixed in Release</b> : 5.8- 1.0.1.1
	<b>Description:</b> A net device validation issue prevented running IPv6 traffic using an RDMA communication manager between two interfaces on same host with same subnet.
3106228	Keywords: RDMA, IPv6, Communication Manager
	Discovered in Release: 5.6-1.0.3.3
	<b>Fixed in Release</b> : 5.8- 1.0.1.1
	<b>Description:</b> In mlx5dv_mkey_check manpage, there is an inaccurate description of signature error handling flow.
3151843	Keywords: RDMA, manpage
	Discovered in Release: 5.7-1.0.2.0
	<b>Fixed in Release</b> : 5.8- 1.0.1.1
	<b>Description:</b> Creating and deleting MRs, caused a kernel slab cache leak issue.
3229002	Keywords: RDMA, Cache
	Discovered in Release: 5.7-1.0.2.0
	<b>Fixed in Release</b> : 5.8- 1.0.1.1
3236217	<b>Description:</b> The rdma res show cm_id command does not list all cm_ids when some of them are in LISTEN state.
	Keywords: RDMA, cm_ids
	Discovered in Release: 5.0-1.0.0.0

Internal Reference Number	Description
	<b>Fixed in Release</b> : 5.8- 1.0.1.1
	<b>Description:</b> In older kernel version, PTP was not supported over VLAN interfaces.
3146128	Keywords: NetDev, PTP, VLAN
	Discovered in Release: 5.7-1.0.2.0
	<b>Fixed in Release</b> : 5.8- 1.0.1.1
	<b>Description:</b> HW-GRO feature was blocked due to firmware limitations.
2969772	Keywords: NetDev, HW-GRO
	Discovered in Release: 5.6-1.0.3.3
	<b>Fixed in Release</b> : 5.8- 1.0.1.1
	<b>Description:</b> STP packets failed to be transmitted.
2006202	Keywords: NetDev, STP
3096393	Discovered in Release: 5.5-1.0.3.2
	<b>Fixed in Release</b> : 5.8- 1.0.1.1
	<b>Description:</b> When using sysfs to read the hash function used to distribute the traffic between the TIRs (Transport Interface Receive), on occasion, the server crashed.
3236984	Keywords: NetDev, sysfs
	Discovered in Release: 5.7-1.0.2.0
	Fixed in Release: 5.8- 1.0.1.1
	<b>Description:</b> Upgrading from version 5.6-2 to 5.7 failed.
	Keywords: Installation
3126000	Discovered in Release: 5.6-2.0.9.0
	<b>Fixed in Release</b> : 5.8- 1.0.1.1

Internal Reference Number	Description
	<b>Description:</b> Building with KMP enabled fails due to missing packages. OFED packages will now be built with KMP disabled.
3230524	Keywords: Installation, KMP
	Fixed in Release: 5.8- 1.0.1.1
	<b>Description:</b> The script install.pl, used for (re)building kernel modules, used the name "kernel-source" as the package of the kernel-source on SLES systems.
3158725	Keywords: Installation, SLES
	Discovered in Release: 5.6-1.0.3.3
	Fixed in Release: 5.8- 1.0.1.1
3142212	<b>Description:</b> Starting firmware version xx.34.0350, a new NVCONFIG has been added to the ARM side only: MANAGEMENT_PF_MODE. If this config is on, the user will see a PCI Function (PF) which failed to probe:
	<ul> <li>[ 6.837102] mlx5_core 0000:03:00.2: mlx5_cmd_check:756:(pid 206): ENABLE_HCA(0x104) op_mod(0x0) failed, status bad parameter(0x3), syndrome (0x6ca1f5)</li> <li>[ 6.864227] mlx5_core 0000:03:00.2: mlx5_peer_pf_init:40:(pid 206): Failed to enable peer PF HCA err(-22)</li> </ul>
	<ul> <li>[ 6.883453] mlx5_core 0000:03:00.2: mlx5_load:1129:(pid 206): Failed to init embedded CPU</li> <li>[ 8.261268] mlx5_core 0000:03:00.2: init_one:1365:(pid 206): mlx5_load_one failed with error code -22</li> <li>[ 8.280056] mlx5_core: probe of 0000:03:00.2 failed with error -22</li> </ul>
	Keywords: Installation
	Discovered in Release: 5.7-1.0.2.0
	Fixed in Release: 5.8- 1.0.1.1

Internal Reference Number	Description
	<b>Description:</b> Using a 1-CPU system casues possible command flush deadlock.
3174928	Keywords: Core
	Discovered in Release: 5.6-1.0.3.3
	Fixed in Release: 5.8- 1.0.1.1
	<b>Description:</b> An incorrect termination table was used with the uplink- to-uplink forward rule.
3228721/32283 57	<b>Keywords:</b> ASAP <sup>2</sup> , eSwitch
57	Discovered in Release: 5.7-1.0.2.0
	Fixed in Release: 5.8- 1.0.1.1
3220120	<b>Description:</b> In old kernels, when a VXLAN tunnel is set up on one OVS bridge and PF is up on another OVS bridge, traffic does not offload as expected.
	<b>Keywords:</b> ASAP <sup>2</sup> , VXLAN
	Discovered in Release: 5.4-3.0.3.0
	Fixed in Release: 5.8- 1.0.1.1

## **Known Issues**

The following is a list of general limitations and known issues of the current version of the release.For the list of old known issues, please refer to NVIDIA OFED Archived Known Issues file at

http://www.mellanox.com/pdf/prod\_software/MLNX\_OFED\_Archived\_Known\_Issues.pdf

Internal Ref. Number	Issue
3496799	<b>Description:</b> On SLES systems, when installing using the package management method (zypper or "yum") and the package mpi-selector

Internal Ref. Number	lssue
	was already installed, zypper will prompt about a change of vendor of the package mpi-selector (a dependency of openmpi).
	Keywords: Installation, SLES
	<b>Workaround:</b> To run an automated install, remove the original mpi-selector package.
	Discovered in Release: 5.8-3.0.7.0
	<b>Description:</b> On EulerOS 2.0SP11, installation with the yum method may fail with an error that mlnx-iproute2 is missing a dependency on <u>libdb-5.3.so()(64bit)</u> .
3215514	Keywords: Installation, EulerOS 2.0SP11, yum
5215514	<b>Workaround:</b> Install in advance the mlnx-iproute2 package with rpm and with thenodeps option. For example: rpm -Uvnodeps RPMS/mlnx-iproute2-5.19.0-1.58101.x86_64.rpm
	Discovered in Release: 5.8- 1.0.1.1
	<b>Description:</b> On an Ubuntu 22.04 system, when installing using the apt install method to install MLNX_OFED including Open vSwitch, and if the distribution Open vSwitch package was previously installed, the install may fail because of a left-over systemd generated file: the symbolic link /etc/systemd/system/openvswitch-switch.service.requires/ovs-record-hostname.service -> /lib/systemd/system/ovs-record-hostname.service .
3247519	Keywords: Installation, Ubuntu 22.04, Open vSwitch
	Workaround: Either remove (and purge: apt purge / dpkgpurge) the package openvswitch-switch before the installation, or, if encountering this error message, remove the file left over and proceed with the installation: rm file /etc/systemd/system/openvswitch-switch.service.requires/ovs-record- hostname.service apt install -f
	Discovered in Release: 5.8- 1.0.1.1
3191223	<b>Description:</b> In old kernels, /etc/init.d/openibd stop will fail because of an existing TC rule. Because mlx5_ib is already unloaded, mlx5_core and mlx5_ib will be in an inconsistent state.

Internal Ref. Number	Issue
	<b>Keywords:</b> ASAP <sup>2</sup> , eSwitch, TC Rules
	<b>Workaround:</b> Set eSwitch mode to legacy before enabling SR-IOV or reload mlx5_core to change eSwitch mode to legacy.
	Discovered in Release: 5.8- 1.0.1.1
	<b>Description:</b> ping -6 -i <interface name=""> is broken in v5.18.</interface>
	Keywords: NetDev, -i flag
3199628	<b>Workaround:</b> In all operating systems that are running Kernel 5.18 and below, remove the -i flag.
	Discovered in Release: 5.8- 1.0.1.1
	<b>Description:</b> Jumbo MTU must be set on all uplinks (i.e., uplinks of *_sf and *_sf_r) at all times.
2002022	Keywords: NetDev, MTU, Uplink
3002932	<b>Workaround:</b> Configure jumbo MTU (9216) on all uplink-related interfaces.
	Discovered in Release: 5.8- 1.0.1.1
	<b>Description:</b> Users are advised to avoid running rx-tls-offload over Korg6.0 as its TLS module does not work properly.
3228788	Keywords: NetDev, TLS
	Workaround: N/A
	Discovered in Release: 5.8- 1.0.1.1
	<b>Description:</b> The yum install method might be broken on installer regenerated withadd-kernel-support-build-only.
2420050	Keywords: Installation, yum
3130859	<b>Workaround:</b> Delete the original mlnx-ofed-all-5.* package and recreate the repository with: createrepo RPMS/
	Discovered in Release: 5.8- 1.0.1.1
3149387	<b>Description:</b> The package neohost-backend (included in MLNX_OFED) has a strict dependency on Python 2.7 and on the existance of

Internal Ref. Number	Issue
	<ul> <li>/usr/bin/python. This dependency is because of a pre-installation test</li> <li>(which is a rather non-standard method) for /usr/bin/python will fail</li> <li>the installation if without Python 2.7.</li> <li>As a result, default installation of this on newer systems that do not</li> <li>have a default of Python 2 has been disabled.</li> <li>If there is an explicit request for this installation using the command-</li> <li>line optionwith-neohost-backend, this sanity check will be overriden and</li> <li>there will be an attempt to install it regardless. On newer systems,</li> <li>there is likely to not be /usr/bin/python even if Python 2 is installed; as</li> <li>such its installation will fail.</li> </ul>
	Keywords: Installation, Python 2
	<b>Workaround:</b> If neohost-backend is needed on a newer system, install Python 2 in advance and create the symbolic link /usr/bin/python - > python2.
	Discovered in Release: 5.8- 1.0.1.1
	<b>Description:</b> Oracle Enterprise Linux version 9.0 generates kernel module packages that have dependencies that are not provided by their own kernel RPM packages and thus are not installable.
3213777	Keywords: Installation, Oracle Enterprise Linux v9.0
	Workaround: N/A
	Discovered in Release: 5.8- 1.0.1.1
	<b>Description:</b> Restart driver failes to load OFED modules after installing OFED on SLES15sp4 with errata kernel 5.14.21-150400.24.21-default.
3229904	Keywords: Installation
	Workaround: Install OFED withadd-kernel-support flag.
	Discovered in Release: 5.8- 1.0.1.1
3189424	<b>Description:</b> VLAN naming is limited to 16 characters (like all other interface names). For names longer than 16 charachters, the kernel generates its own interface name VLAN (VID).
	Keywords: Core, VLAN, Interface Name

Internal Ref. Number	Issue
	<b>Workaround:</b> Select a name which complies to the 16-characters limitation.
	Discovered in Release: 5.8- 1.0.1.1
	<b>Description:</b> Creating external SFs on BF ARM when the host (x86) operating system does not support SFs may cause the host to crash.
3220855	Keywords: Core, Scalable Functions
	Workaround: N/A
	Discovered in Release: 5.8- 1.0.1.1
	<b>Description:</b> In some topologies, like logical partitions, mlxfwreset is not supported.
3239291	Keywords: Core, mlxfwreset
	Workaround: N/A
	Discovered in Release: 5.8- 1.0.1.1

Internal Ref. Number	Issue
3114823	<b>Description:</b> The first attempt to create a new iSER connection fails with the following messages in dmesg:
	iSCSI Login timeout on Network Portal <iser_target_ip_addr>:3260 isert: isert_get_login_rx: isert_conn 00000000e9239d52 interrupted before got login req</iser_target_ip_addr>
	After the error, the iSER Initiator connects to the Target successfully, but the memory allocated for the first connection is not freed correctly. As a result, the failed attempt also causes memory leakage.
	<ul> <li><u>kernel.org</u> Kernel 5.18</li> <li>RHEL 9.0</li> <li>RHEL 8.6</li> <li>Ubuntu 22.04</li> <li>SLES 15 SP4</li> </ul>
	The error happens due to a bug in the scsi_transport_iscsi module, which is not a part of

Internal Ref. Number	Issue
	MLNX_OFED. As such, the issue cannot be fixed in MLNX_OFED. The bug is already fixed in kernel 5.19 by the commit f6eed15f3ea7 ("scsi: iscsi: Exclude zero from the endpoint ID range").
	<b>Workaround:</b> Update the kernel if the above errors are experienced. If the issue is still reproduced after the kernel update, ask your distro support to apply the bug fix from the upstream kernel.
	Keywords: iSER Initiator
	Discovered in Release: 5.7-1.0.2.0
	<b>Description:</b> Installing chkconfig on Rhel9.0 with OFED using yum failed (chkconfig creates /etc/init.d sym link and OFED creates files in this directory, causing a conflict).
3096911	Workaround: Installing chkconfig before OFED.
	Keywords: Installation
	Discovered in Release: 5.7-1.0.2.0
3100544	<b>Description:</b> On a RHEL9.x system, in some cases where inbox modules do not match for the drivers being build, rebuilding the drivers (add-kernel-support) works, but fails to install the built package, with many errors such as: kernel(rdma_block_iter_next) = 0x8e7528da is needed by mlnx-ofa_kernel-modules-5.6- OFED.5.6.2.0.9.1.kver.5.14.0_70.13.1.el9_0.aarch64.aarch64 This was caused by a bug in the scripts that creates the Requires and Provides headers that is confused by dependencies between different modules of the same external package.
	<b>Workaround:</b> dnf install kernel-modules- <i>#</i> in case it is not the newest.
	Keywords: Installation, RHEL9.x
	Discovered in Release: 5.7-1.0.2.0
3132158	<b>Description:</b> Building rdma-core package on Rocky 8.6 OS caused failure in OFED build.
	Workaround: N/A
	Keywords: Installation

Internal Ref. Number	Issue
	Discovered in Release: 5.7-1.0.2.0
	<b>Description:</b> Python package is missing, need to install it manually.
2127440	Workaround: Install Python before starting the build.
3137440	Keywords: Installation, Python
	Discovered in Release: 5.7-1.0.2.0
	<b>Description:</b> kernel-macros package does not support building with KMP enabled. KMP needs to be disabled.
3141506	<b>Workaround:</b> Build and install MOFED with KMP disabled (without kmp flag).
	Keywords: Installation
	Discovered in Release: 5.7-1.0.2.0
	<b>Description:</b> kernel-macros package does not support building with KMP enabled. KMP needs to be disabled.
3141506	<b>Workaround:</b> Build and install MOFED with KMP disabled (without kmp flag).
	Keywords: Installation
	Discovered in Release: 5.7-1.0.2.0
	<b>Description:</b> Kernel module packaging is not supported in CtyunOS.
2422627	Workaround: N/A
3129627	Keywords: Installation
	Discovered in Release: 5.7-1.0.2.0
2971708	<b>Description:</b> For OSs in which Devlink supports setting roce- enable/disable, both sysfs roce_enable show and sysfs roce_enable set are disabled, and the RoCE state must be managed exclusively via Devlink.The sysfs interface for roce-enable/disable will be removed entirely for 

Internal Ref. Number	Issue
	devlink dev param show   grep roce
	Devlink supports roce enable/disable if the following line is reflected in the output:
	name enable_roce type generic
	For OSs which do not allow enabling/disabling RoCE via Devlink, the sysfs interface behaves as in the previous 2 releases:
	1. For OSs which have Devlink reload, but do not allow setting RoCE state via Devlink:
	sysfs roce_enable show works, as does sysfs roce_enable set, but Devlink reload must be performed after setting the RoCE state via sysfs in order to activate the desired roce state.
	2. For OSs which do not have Devlink reload, RoCE state is managed only by the sysfs interface.
	'show' displays the RoCE state and 'set' sets the state and activates it.
	To determine if Devlink dev reload is supported, execute the following console command (using the bash shell):
	devlink dev help 2>&1   grep reload
	Reload is supported if the output is:
	devlink dev reload DEV [ netns { PID   NAME   ID } ]
	Workaround: N/A
	Keywords: Enabling/Disabling RoCE
	Discovered in Release: 5.7-1.0.2.0

Internal Ref. Number	Issue
2998194	<b>Description:</b> On some systems with many (e.g., 64) virtual functions (VFs) attached to a ConnectX interface, 'ip link' may give an error message: "Error: Buffer too small for object." This applies to both IP commands: the inbox iproute package in RHEL8.x and the mlnx-iproute2 package from MLNX_OFED. This is known to work well and not give an error in RHEL7.x kernel regardless of what user-space package is used (including user-space from RHEL8.x).
	Workaround: N/A
	Keywords: NetDev, RHEL, Virtual Functions
	Discovered in Release: 5.6-1.0.3.3
	<b>Description:</b> Rebooting the host while the Arm is down may block the shutdown flow till the Arm is up.
3045436	<b>Workaround:</b> Restart the driver on the host side before reboot.
	Keywords: Reboot, Arm
	Discovered in Release: 5.6-1.0.3.3
	<ul> <li>Description:</li> <li>1. When offload is enabled, removing a physical port from ovs-dpdk bridge requires restarting OVS service. Not doing so will result in wrong configuration of datapath rules.</li> <li>2. When offload is enabled, the physical port must be attached to a bridge.</li> </ul>
3040350	Workaround:
	<ol> <li>When removing a physical port from an ovs-dpdk bridge while offload is enabled, need to restart openvswitch after reattaching it.</li> <li>Attach physical port to a bridge according to the desired topology.</li> </ol>
	Keywords: OVS-DPDK, Bridge, Offload
	Discovered in Release: 5.6-1.0.3.3

Internal Ref. Number	Issue
2973726	<b>Description:</b> dec_ttl only work with ConnectX-6. It does not work with ConnectX-5.
	Workaround: N/A
	Keywords: OVS-DPDK, dec_ttl
	Discovered in Release: 5.6-1.0.3.3
	<b>Description:</b> Moving to switchdev mode while deleting namespace may cause a deadlock.
2946873	<b>Workaround:</b> Unload mlx5_ib module before moving to Switchdev mode.
	<b>Keywords:</b> ASAP <sup>2</sup> , Switchdev, Namespace
	Discovered in Release: 5.6-1.0.3.3
	<b>Description:</b> If a system is run from a network boot and is connected to the network storage through an NVIDIA ConnectX card, unloading the mlx5_core driver (such as running '/etc/init.d/openibd restart') will render the system unusable and should therefore be avoided.
2811957	Workaround: N/A
	Keywords: Installation, mlx5_core
	Discovered in Release: 5.6-1.0.3.3
2979243	<b>Description:</b> The kernel in CentOS 7.6alt (for non-x86 architectures) is different than that of RHEL 7.6alt. Some of the MLNX_OFED kernel modules that were built for the RHEL7.6alt kernel will not load on a system with Centos7.6alt kernel. If you want to install MLNX_OFED on such a system, you should use ./mlnxofedinstalladd-kernelsupport to rebuild the kernel modules for the Centos kernel.
	Workaround: Use add-kernel-support.
	Keywords: Installation,CentOS
	Discovered in Release: 5.6-1.0.3.3
3011440	<b>Description:</b> In Debian 11.2, Ubuntu 21.10, and Ubuntu 22.04, attempting to install an "exact" type of metapackage (such as mlnx-

Internal Ref. Number	Issue
	ofed-all-exact or mlnx-ofed-basic-exact) may fail with an error regarding the version of mstflint.
	<b>Workaround:</b> Install also mstflint of the exact same version (e.g., apt install mlnx-ofed-all-exact mstflint=4.16.0-1.56xxxx).
	Keywords: Installation,Debian, Ubuntu, MST
	Discovered in Release: 5.6-1.0.3.3
3024520	<b>Description:</b> The optioncopy-ifnames-udev copy some files under /etc (/etc/udev/rules.d/82-net-setup-link.rules and /etc/infiniband/vf-net-link-name.sh) that are never removednot in the case this option is not given and not upon uninstallation. Those scripts are merely examples. They are files under /etc to be maintained by the user.
	Workaround: Remove the files, if needed.
	Keywords: Installation
	Discovered in Release: 5.6-1.0.3.3
3046601	<b>Description:</b> When rebuilding the kernel modules (add-kernel- support) for some kernel versions (specifically mainline 4.14) do not unset LDFLAGS properly. Rebuilding xpmem in such a case may fail with the error such as "unrecognized option '-Wl,-z,relro'" in the xpmem build log.
	<b>Workaround:</b> Either disable building xpmem by addingwithout- xpmem to the command line, or edit the kernel Makefile to make it unset LDFLAGS:
	sed -i -e '/^export ARCH/iLDFLAGS :=' /lib/modules/\$(uname -r)/Makefile
	<b>Note:</b> The Makefile may be located elsewhere, such as the top-level directory of the kernel source directory.
	Keywords: Installation, SLES
	Discovered in Release: 5.6-1.0.3.3
3046655	<b>Description:</b> A package manager upgrade with zypper (on a SLES system) may prompt a question about vendor change from "Mellanox Technologies" to "OpenFabrics".

Internal Ref. Number	lssue
	<b>Workaround:</b> Either accept this when prompted or add the file /etc/zypp/vendors.d/mlnx_ofed with the following content:
	[main] vendors = Mellanox,OpenFabrics
	Keywords: Installation, SLES
	Discovered in Release: 5.6-1.0.3.3
2040414	<b>Description:</b> After installing OFED with rebuilt kernel modules, error messages indicating that the kernel module mlx5_ib failed to load (e.g. "mlx5_ib: Unknown symbol") appear. These messages could be safely ignored because the module eventually loads.
3048411	<b>Workaround:</b> Run the command 'dracut -f' to update the initramfs.
	Keywords: Installation
	Discovered in Release: 5.6-1.0.3.3
	<b>Description:</b> OFED installation failed using yum foradd-kernel- support option (building packages without KMP enabled) if libfabric package is installed.
3048444	<b>Workaround:</b> Remove libfabric package before OFED installation or use installation script.
	Keywords: Installation, RHEL 8.5
	Discovered in Release: 5.6-1.0.3.3
3015210	<b>Description:</b> OVS topology where the tunnel device is over a VF and the VF representor is connected to a bond is not supported.
	Workaround: N/A
	<b>Keywords:</b> ASAP <sup>2</sup> , ConnectX-6 Dx, Tunnel Over VF, LAG, Connection Tracking
	Discovered in Release: 5.6-1.0.3.3
3028300	<b>Description:</b> OVS metering is not support over kernel 5.17.
	Workaround: N/A

Internal Ref. Number	Issue
	<b>Keywords:</b> ASAP <sup>2</sup> ,OVS, Meter, Kernel 5.17
	Discovered in Release: 5.6-1.0.3.3
	<b>Description:</b> Destroying mlxdevm group while SF is attached to it is not supported.
2044255	Workaround: N/A
3044255	<b>Keywords:</b> ASAP <sup>2</sup> , mlxdevm, QoS, Group, Scalable Functions, ConnectX- 6 Dx
	Discovered in Release: 5.6-1.0.3.3
2900346	<b>Description:</b> On Ubuntu OS, configuring different IP addresses with different subnets to both ports 0 and 1 is currently not supported. When trying to ping from port 0 on one BlueField-2 card to port 0 on the other BlueField-2 card, then both port 0 and port 1 on the receiving side send a reply to the ARP request (a.k.a, ARP flux).
	Workaround: N/A
	Keywords: BlueField-2, Ubuntu, ARP Flux
	Discovered in Release: 5.6-1.0.3.3
	<b>Description:</b> Switching between SwitchDev mode and legacy mode quickly on BlueField-2 can prevent the driver from loading successfully and breaks its health recovery.
3046456	<b>Workaround:</b> Pause 60 seconds between state-altering commands to guarantee the driver health recovery is completed successfully.
	<b>Keywords:</b> ASAP <sup>2</sup> , BlueField-2, Health Recovery
	Discovered in Release: 5.6-1.0.3.3
	<b>Description:</b> Adding vDPA ports over ConnectX-5 devices in ovs-dpdk is not supported and will cause a crash.
2934149	Workaround: N/A
	Keywords: OVS-DPDK, ConnectX-5
	Discovered in Release: 5.6-1.0.3.3

Internal Ref. Number	Issue
2934833	<b>Description:</b> Running I/O traffic and toggling both physical ports status (UP/DOWN) in a stressful manner on the receiving-end machine may cause traffic loss.
	Workaround: N/A
	Keywords: RDMA, Port Toggle
	Discovered in Release: 5.6-1.0.3.3
	<b>Description:</b> Relaxed Ordering is not working properly on Virtual Functions.
2901514	Workaround: N/A
	Keywords: Relaxed Ordering, VF
	Discovered in Release: 5.6-1.0.3.3

Internal Ref. Number	Issue
	<b>Description:</b> Managing SFs is possible using the iproute2 with mlxdevm tool only.
2870299	Workaround: N/A
	Keywords: Scalable Functions
	Discovered in Release: 5.5-1.0.3.2
2869722	<b>Description:</b> OFED packages were built with DKMS disabled since building OFED with DKMS failed due to a problem in the DKMS package on UOSdkms flag should not be used.
	Workaround: N/A
	Keywords: Installation, DKMS

Internal Ref. Number	Issue
	Discovered in Release: 5.5-1.0.3.2
	<b>Description:</b> On UOS, IPoIB PKEY may require manual bring up after driver restart.
2870367	Workaround: N/A
	Keywords: Installation, IPoIB, PKEY
	Discovered in Release: 5.5-1.0.3.2
2836032	<b>Description:</b> When using Software steering mlx5dv_dr API to create rules containing encapsulation actions in MLNX_OFED v5.5-1.x.x.x, upgrade firmware to the latest version. Otherwise, the maximum number of encapsulation actions that can be created will be limited to only 16K, and degradation for the rule insertion rate is expected compared to MLNX_OFED v5.4x.x.x.
	Workaround: N/A
	Keywords: Software Steering
	Discovered in Release: 5.5-1.0.3.2
	<b>Description:</b> Enabling ARFS in legacy mode and then moving to switchdev mode is not supported and may cause unwanted behavior.
2851639	Workaround: N/A
	Keywords: NetDev, ARFS
	Discovered in Release: 5.5-1.0.3.2
2851639	<b>Description:</b> nvme and iser are not enabled on UOS ARM, because of missing UOS kernel support.
	Workaround: N/A
	Keywords: nvme, iser, UOS ARM
	Discovered in Release: 5.5-1.0.3.2
2860855	<b>Description:</b> Building OFED on RHEL 8.4 with kmp disabled and then installing with yum fails due to some conflicting packages.
	<b>Workaround:</b> Remove libfabric and librpmem packages before OFED installation,or addallowerasing option to the installation command.

Internal Ref. Number	Issue
	Keywords: Installation, RHEL 8.4, kmp, yum
	Discovered in Release: 5.5-1.0.3.2
	<b>Description:</b> OFED packages were built with kmp disabled. Building with kmp enabled fails due to missing packages.
2865983	Workaround: N/A
	Keywords: Installation, kmp
	Discovered in Release: 5.5-1.0.3.2

Internal Ref. Number	Issue
	<b>Description:</b> Only match on lower 32 bit of ct_label is supported.
2650644	Workaround: N/A
2658644	<b>Keywords:</b> ASAP <sup>2</sup> , Connection Tracking
	Discovered in Release: 5.4-1.0.3.0
	<b>Description:</b> Number of RQ and TIR allocation in the driver depends on total number of MSI-X vectors allocated. Total number of TIRs supported by device is 16K range. Each representor needs number of CPUs worth TIRs, upto maximum of 128.
2706345	<b>Workaround:</b> To use large number of VFs, set PF_NUM_PF_MSIX to a smaller value of around 32.
	Keywords: ASAP <sup>2</sup> ,VF, PF_NUM_PF_MSIX
	Discovered in Release: 5.4-1.0.3.0
2836997	<b>Description:</b> An automatic test that checks a flow meter rate fluctuation stays within a fixed threshold (e.g., 10%) may fail because meter precision is dependent on multiple factors (i.e., rate and burst values and shape of the traffic). To pick the best configuration parameters for a flow meter, perform a couple of test measurements using different values of burst size against expected traffic workload and average the results over an extended period of time (tens of minutes).

Internal Ref. Number	Issue
	Workaround: N/A
	<b>Keywords:</b> ASAP <sup>2</sup> ,Meter Threshold
	Discovered in Release: 5.4-1.0.3.0
2863456	<b>Description:</b> SA limit by packet count (hard and soft) are supported only on traffic originated from the ECPF. Trying to configure them on VF traffic will remove the SA when hard limit is hit, however traffic could still pass as plain text due to the tunnel offload that is used in such configuration.
	Workaround: N/A
	<b>Keywords:</b> ASAP <sup>2</sup> , IPsec Full Offload
	Discovered in Release: 5.4-0.5.1.1
	<b>Description:</b> OFED installation caused CIFS to break in RHEL8.4 and RHEL8.5. A dummy module was added so that CIFS will be disabled after OFED installation in RHEL8.4 and RHEL8.5.
2657392	Workaround: N/A
	Keywords: Installation, RHEL8.4, RHEL8.5, CIFS
	Discovered in Release: 5.4-0.5.1.1
	<b>Description:</b> OpenMPI does not support running across different operating systems and/or CPU architectures.
2800993	Workaround: N/A
	Keywords: OpenMPI
	<b>Description:</b> O pen vSwitch is not supported on the latest operating systems containing only Python3 support.
2399503	Workaround: N/A
	Keywords: Python, O pen vSwitch
2657392	<b>Description:</b> OFED installation caused CIFS to break in RHEL8.4. A dummy module was added so that CIFS will be disabled after OFED installation in RHEL8.4.

Internal Ref. Number	Issue
	Workaround: N/A
	Keywords: Installation, RHEL8.4, CIFS
	Discovered in Release: 5.4-0.5.1.1
	<b>Description:</b> Running yum update will upgrade kylin-release to a higher version. The version of this package is used for kylin10sp2 detection so the script will detect kylin 10 instead of kylin10sp2 and use its repository by mistake.
2782406	<b>Workaround:</b> Because there are no special cases for kylin10sp2, the repository that was detected with addingadd-kernel-support to the installation command can be used.
	Keywords: Upgrade, kylin
	Discovered in Release: 5.4-3.0.3.0
	<b>Description:</b> On dual port cards with SR-IOV, when one port link is configured to InfiniBand and the other port link is configured to Ethernet, the Ethernet port will not be able to support VST and QinQ.
2755632	Workaround: N/A
	Keywords: SR-IOV, VST, QinQ
	Discovered in Release: 5.4-3.0.3.0
	<b>Description:</b> Non-default MTU (>1500) is not supported with IPsec crypto offload and may cause packet drops.
2780436	Workaround: N/A
	Keywords: IPsec, Crypto Offload, MTU
	Discovered in Release: 5.4-3.0.3.0
2726021	<ul> <li>Description: Building packages on openEuler with kmp enabled requires kernel-rpm-macros package installed. kernel-rpm-macros-30-13.oe1 does not support -p option and kernel-rpm-macros-30-18.oe1 should be installed instead.</li> <li>On kylin OS, the version of kernel-rpm-macros package does not support -p option needed to support kmp, so it will stay disabled.</li> </ul>
	Workaround: N/A

Internal Ref. Number	Issue
	Keywords: Installation, openEuler
	Discovered in Release: 5.4-3.0.3.0

Internal Ref. Number	Issue
2750653	<b>Description:</b> Running fragmented traffic in RHEL 8.3 (4.18.0-240.el8.x86_64) may cause call trace in build_skb.
	<b>Workaround:</b> Update to RHEL 8.3 z-stream 4.18.0- 240.22.1.el8_3.x86_64.
	Keywords: RHEL 8.3, Kernel Panic, Call Trace, fr
	Discovered in Release: 5.4-1.0.3.0
	<b>Description:</b> Matching on CT label is only supported when matching on lower 32 bits. Full match on all 128 bits of CT label is not supported.
2629375	Workaround: N/A
	Keywords: ASAP <sup>2</sup> , Connection Tracking, Label
	Discovered in Release: 5.4-1.0.3.0
	<b>Description:</b> Installation in the package manager mode under SLES 15.x may require user-intervention if the original libibverbs is installed.
2707997	Workaround: zypper installforce-resolution mlnx-ofed-all
	Keywords: Installation, libibverbs
	Discovered in Release: 5.4-1.0.3.0
2708531	<b>Description:</b> Installation in the package manager mode under SLES 15.x may require user-intervention if the original libopenvswitch is installed.
	Workaround: zypper installforce-resolution mlnx-ofed-all
	Keywords: Installation

Internal Ref. Number	Issue
	Discovered in Release: 5.4-1.0.3.0
	<b>Description:</b> Congested TCP lock for kTLS TX device offload traffic compromises the performance.
2703043	<b>Workaround:</b> Disable TCP selective acknowledgement: echo 0 > /proc/sys/net/ipv4/tcp_sack
	Keywords: kTLS TX
	Discovered in Release: 5.4-1.0.3.0
	<b>Description:</b> If the package interface-rename is active (on XenServer, for example), the interface renaming by the OFED will not be done to eliminate conflicts.
2676405	Workaround: N/A
	Keywords: Interface Renaming
	Discovered in Release: 5.4-1.0.3.0
	<b>Description:</b> Offload of rules which redirect from VF on one PF to VF on second PF is not supported on socket-direct devices.
2687943	Workaround: N/A
	<b>Keywords:</b> ASAP <sup>2</sup> , Socket-Direct
	Discovered in Release: 5.4-1.0.3.0
	<b>Description:</b> When disabling switchdev mode, the qdisc in tunnel device cannot be destroyed and mlx5e_stats_flower() is still called by OVS resulting in NULL pointer panic and memory leak.
2678672	Workaround: N/A
	Keywords: SwitchDev, mlx5, Tunnel Traffic
	Discovered in Release: 5.4-1.0.3.0
2566548	<b>Description:</b> On PPC systems when EEH is enabled, running fw sync reset (either by mlxfwreset with flagsync 1 or by devlink dev reload action fw_activate), the EEHmay catch the PCI reset and take ownership on the flow. When run few times in sequence, the EEH may also decide to disable the device.

Internal Ref. Number	Issue
	<b>Workaround:</b> Administrator may disable EEH before running firmware sync reset on the device.
	Keywords: PPC, EEH
	Discovered in Release: 5.4-1.0.3.0
	<b>Description:</b> TX port timestamp feature is supported for kernel versions 3.15 and greater. On older kernel versions, the feature will not be supported and ptp_tx _* counters will not increment.
2617950	Workaround: N/A
	Keywords: Ethtool
	Discovered in Release: 5.4-1.0.3.0
2390731	<b>Description:</b> Ethtool does not display Port Speed advertised/capability above 100Gb/s over and below kernels 5.0, even when supported.
	Workaround: N/A
	Keywords: Ethtool, Port Speed
	Discovered in Release: 5.4-1.0.3.0

Internal Ref. Number	Issue
2687198	<b>Description:</b> Activating VF/SF LAG when at least one VF/SF is still bound may lead to an internal error in the firmware.
	<b>Workaround:</b> Make sure all VFs/SFs are unbound prior to VF/SF LAG activation/deactivation.
	Keywords: VF, SF, Firmware, Binding
	Discovered in Release: 5.4-1.0.3.0

Internal Ref. Number	Issue
2585575	<b>Description:</b> After disabling sync reset by setting enable_remote_dev_reset to false, running firmware sync reset a few

Internal Ref. Number	Issue
	times may lead to general protection fault and system may get stuck.
	Workaround: N/A
	Keywords: Firmware Upgrade
	Discovered in Release: 5.3-1.0.0.1
	<b>Description:</b> Conducting a firmware reset or unbinding the PF while in switchdev mode may cause a kernel crash.
2582565	Workaround: N/A
	<b>Keywords:</b> SwitchDev, ASAP <sup>2</sup> , Unbind, Firmware Reset
	Discovered in Release: 5.3-1.0.0.1
	<b>Description:</b> PTP synchronization may be lost while using tx_port_ts private flag.
2587802	<b>Workaround:</b> Toggle private flag: ethtoolset-priv-flags tx_port_ts off ethtoolset-priv-flags tx_port_ts on restart ptp4l application
	Keywords: PTP Synchronization
	Discovered in Release: 5.3-1.0.0.1
	<b>Description:</b> When running kernel 5.8 and bellow or RHEL 8.2 and below, sampled packets do not support tunnel information.
2574943	Workaround: N/A
	<b>Keywords:</b> ASAP <sup>2</sup> , sFLOW
	Discovered in Release: 5.3-1.0.0.1
2568417	<b>Description:</b> Upon upgrade to version 5.3, the package manager tool will install the new packages and then remove the old packages, a depmod WARNING on "mlx5_fpga_tools" will appear. This warning can be safely ignored. mlx5_fpga_tools is a module that existed in version 5.2 and was removed in 5.3.
	Workaround: N/A
	Keywords: Upgrade; mlx5_fpga_tools

Internal Ref. Number	Issue
	Discovered in Release: 5.3-1.0.0.1
2506425	<b>Description:</b> When installing kmod packages on EulerOS 2.0SP9 or OpenEuler 20.03, the following error appears: "modprobe: FATAL: could not get modversions of ". This error can be safely ignored. It is caused by incorrectly adding directories to a list of modules processed by /usr/sbin/weak-modules.
	Workaround: N/A
	Keywords: Installation; modules; kmod
	Discovered in Release: 5.3-1.0.0.1
2492509	<b>Description:</b> When installing the driver on OpenEuler or on EulerOS 2.0SP9, rebuilding the drivers (add-kernel-support) with thekmp option (to create kmod packages) generates packages that are uninstallable because they have a dependency on "/sbin/depmod" that the system does not provide. This dependency is created by a buggy kmod package building tool included with the distribution.
	Workaround: N/A
	Keywords: add-kernel-support
	Discovered in Release: 5.3-1.0.0.1
	<b>Description:</b> On SLES 12 SP5, if the kernel was upgraded to 4.12.14-122.46, it is not possible to rebuild kernel modules (add-kernel-support) without upgrading gcc as well to at least 4.8.5-31.23.2.
2479327	Workaround: N/A
	Keywords: Upgrade; SLES 12; add-kernel-support
	Discovered in Release: 5.3-1.0.0.1
	<b>Description:</b> On SLES 12 SP5, if the kernel was upgraded to 4.12.14-122.46, it is not possible to rebuild kernel modules (add-kernel-support) without upgrading gcc as well to at least 4.8.5-31.23.2.
2584441	Workaround: N/A
	Keywords: Upgrade; SLES 12; add-kernel-support
	Discovered in Release: 5.3-1.0.0.1

Internal Ref. Number	Issue
2460865	<b>Description:</b> When setting MTU to low values, such as 68 bytes, packets may fail on oversize.
	Workaround: N/A
	Keywords: MTU
	Discovered in Release: 5.3-1.0.0.1
	<b>Description:</b> On kernels based on RedHat 7.2, the "tx_port_ts" feature, as set by ethtool —set-priv-flags, is disabled.
2383318	Workaround: N/A
	<b>Keywords:</b> RedHat; tx_port_ts
	Discovered in Release: 5.3-1.0.0.1
	<b>Description:</b> An OvS-DPDK crash might occur while doing live- migration for VMs that use virtio-interfaces that are accelerated using OvS-DPDK vDPA ports.
2575647	Workaround: N/A
	Keywords: OvS-DPDK vDPA, Live-migration
	Discovered in Release: 5.3-1.0.0.1

Internal Ref. Number	Issue
2430071	<b>Description:</b> After reloading devlink in IPoIB setup, the IB link may stay in initialization state and require to run OpenSM to get the IB link to active state.
	Workaround: N/A
	Keywords: IPoIB devlink reload
	Discovered in Release: 5.2-2.2.0.0
2302786	<b>Description:</b> On EulerOS 2.0 SP9 systems, the kernel ABI (kABI) between the base vhulk2006 kernel and the errata vhulk2008 kernel has been changed. It is now not possible to install MLNX_OFED compiled with KMP on vhulk2006 kernel on a vhulk2008 system.

Internal Ref. Number	Issue
	Workaround: Install MLNX_OFED withadd-kernel-support.
	Keywords: EulerOS; kABI; installation;add-kernel-support
	Discovered in Release: 5.2-1.0.4.0
	<b>Description:</b> A crash in the TLS Rx socket cleanup flow may occur due to a kernel issue where a wrong extra call to tls_dev_del is made.
2398281	Workaround: N/A
	Keywords: TLS RX device offload
	Discovered in Release: 5.2-1.0.4.0
	<b>Description:</b> OpenEuler 20.03 Aarch64 with errata kernels 4.19.90-2011.6.0.0049.oe1.aarch64 and 4.19.90-2012.5.0.0054.oe1.aarch64 are incompatible with MLNX_OFED kmod-mlnx-ofa_kernel.
2407415	Workaround: Install MLNX_OFED withadd-kernel-support.
	Keywords: OpenEuler; Aarch64; installation;add-kernel-support
	Discovered in Release: 5.2-1.0.4.0
	<b>Description:</b> RDMA device name for VFs may change after resetting all VFs at once.
2348077	<b>Workaround:</b> Either reset interfaces one by one with a delay in between, or use a network interface naming scheme with predictable interface names, such as NAME_PCI or NAME_GUID. Copy /lib/udev/rules.d/60-rdma-persistent-naming.rules to /etc/udev/rules.d/ and edit the last line accordingly. Note that this will change interface names.
	Keywords: RDMA; VF
	Discovered in Release: 5.2-1.0.4.0
2381713	<b>Description:</b> esp4_offload and esp6_offload modules are expected to be loaded according to the list determined by the default kernel. However, these modules cannot be loaded when working over Debian 10 with non-default custom kernel as they are not included in it.
	<b>Workaround:</b> Either install MLNX_OFED usingadd-kernel-support, or rebuild the non-default custom kernel to include these modules.

Internal Ref. Number	Issue
	Keywords: esp4_offload; esp6_offload; kernel, Debian
	Discovered in Release: 5.2-1.0.4.0
	<b>Description</b> : On kernel 4.14, there is no traffic for UDP or TCP with payload size larger than 1398 on GENEVE IPv6 over VLAN tag interface.
2382898	Workaround: N/A
	Keywords: GENEVE; stag; VLAN; UDP
	Discovered in Release: 5.2-1.0.4.0
	<b>Description:</b> When toggling the link state while running RoCE traffic, the below warning may appear in the dmesg: ib_cache_gid_add: unable to add gid <gid> error=-28</gid>
2326155	Workaround: N/A
	Keywords: RoCE;ib_cache_gid_add
	Discovered in Release: 5.2-1.0.4.0
	<b>Description:</b> Running XDP over an IP tunnel may fail when working with kernels as old as version 4.14.
2329654	Workaround: N/A
	Keywords: XDP, Kernel
	Discovered in Release: 5.2-1.0.4.0
	<b>Description:</b> MLNX_OFED installation will remove qperf package in case it was done after qperf installation.
2249156	<b>Workaround</b> : Make sure to install qperf package after installing MLNX_OFED, or re-install qperf after installing MLNX_OFED.
	Keywords: Installation; qperf
	Discovered in Release: 5.2-1.0.4.0
2355956	<b>Description:</b> OFED installation requires kernel config CONFIG_DEBUG_INFO to be set.
	Workaround: N/A
	Keywords: Installation; CONFIG_DEBUG_INFO

Internal Ref. Number	Issue
	Discovered in Release: 5.2-1.0.4.0
	<b>Description:</b> Openibd may fail to unload the Inbox driver mlx5_ib on Ubuntu 18.04 PPC Boston server due to a bug in the Inbox drivers.
2362781	Workaround: N/A
	Keywords: Openibd; Inbox; Ubuntu; mlx5_ib
	Discovered in Release: 5.2-1.0.4.0
2367659	Description: Upgrading the MLNX_OFED version that is configured as a YUM repository may yield warning messages from depmod about unknown symbols, such as: depmod: WARNING: /lib/modules/4.18.0-240.el8.×8664/extra/iser/ib_iser.ko needs unknown symbol ib_fmr_pool_unmap depmod: WARNING: /lib/modules/4.18.0-240.el8.×8664/extra/srp/ib_srp.ko needs unknown symbol ib_create_qp_user These warnings appear since the RPM packages upgrade occurs sequentially, and there is an upgrade dependency between some of the modules, which would create a state of upgrade inconsistency. These warnings are temporary and can be ignored as eventually all modules will be upgraded, and the warnings will no longer appear.
	Workaround: N/A
	Keywords: YUM; RPM; symbol; depmod; ISER; SRP
	Discovered in Release: 5.2-1.0.4.0
	<b>Description:</b> The number of connections offloaded is limited to 100K when working with Kernel v5.9.
2385269	Workaround: N/A
	Keywords: ASAP2; Connection Tracking; Kernel
	Discovered in Release: 5.2-1.0.4.0
2393169	<b>Description:</b> Mirroring is not supported with Connection Tracking when the source port is a VxLAN device.
	Workaround: N/A
	Keywords: ASAP <sup>2</sup> ; Connection Tracking; Mirroring

Internal Ref. Number	Issue
	Discovered in Release: 5.2-1.0.4.0
2395082	<b>Description:</b> A call trace may take place when moving from SwitchDev mode back to Legacy mode in Kernel v5.9 due to a kernel issue in tcf_block_unbind.
	Workaround: N/A
	<b>Keywords:</b> ASAP <sup>2</sup> ;SwitchDev; call trace; kernel; tcf_block_unbind
	Discovered in Release: 5.2-1.0.4.0

Internal Ref. Number	Issue
	<b>Description:</b> ODP is not supported on RHEL7.x systems when running over an ETH link layer with RoCE disabled.
2354899	Workaround: N/A
	Keywords: ODP, RHEL, RoCE
	Discovered in Release: 5.1-2.5.8.0
	<b>Description:</b> Scatter to <b>CQE</b> feature should be disabled for the GPUDirect tests to work.
2338150	<b>Workaround:</b> Set the MLX5_SCATTER_TO_CQE environment variable to 0 before the ib_send_bw command. For example: MLX5_SCATTER_TO_CQE=0 ib_send_bw -d <>
	Keywords: CQE, GPUDirect
	Discovered in Release: 5.1-2.5.8.0
2295732	<b>Description:</b> Upgrading from legacy (mlnx-libs) to the current rdma-core based build using YUM (package manager) fails.
	<b>Workaround:</b> To perform this upgrade, either use the installer script or uninstall the old packages and install the new packages.
	Keywords: Legacy, mlnx-libs, rdma-core, installation
	Discovered in Release: 5.1-2.5.8.0

Internal Ref. Number	Issue
2295735	<b>Description:</b> Upgrading from legacy (mlnx-libs) to the current rdma-core based build using the apt-get (package manager) fails.
	<b>Workaround:</b> To perform this upgrade, either use the installer script or uninstall the old packages and install the new packages.
	Keywords: Legacy, mlnx-libs, rdma-core, apt, apt-get, installation
	Discovered in Release: 5.1-2.5.8.0
	<b>Description:</b> Downgrading the firmware version for ConnectX-6 cards using "mlnx_ofed_installfw-update-onlyforce-fw-update" fails.
2248996	<b>Workaround:</b> Manually downgrade the firmware version - please see <u>Firmware Update Instructions</u> .
	Keywords: Firmware, ConnectX-6
	Discovered in Release: 5.1-0.6.6.0
	<b>Description:</b> When using OFED 5.1 on PPC architectures with kernels v5.5 or v5.6 and an old ethtool utility, a harmless warning call trace may appear in the dmesg due to mismatch between user space and kernel. The warning call trace mentions ethtool_notify.
2175930	<b>Workaround:</b> Update the ethtool utility to version 5.6 on such systems in order to avoid the call trace.
	Keywords: PPC, ethtool_notify, kernel
	Discovered in Release: 5.1-0.6.6.0
2198764	<b>Description:</b> If MLNX_OFED is installed on a Debian or Ubuntu system that is run in chroot environment, the openibd service will not be enabled. If the chroot files are being used as a base of a full system, the openibd service is left disabled.
	<b>Workaround:</b> Currently, openibd is a sysv-init script that you can enable manually by running: update-rc.d openibd defaults
	<b>Keywords:</b> chroot, Debian , Ubuntu, openibd
	Discovered in Release: 5.1-0.6.6.0
2237134	<b>Description:</b> Running connection tracking (CT) with FW steering may cause CREATE_FLOW_TABLE command to fail with syndrome.

Internal Ref. Number	Issue
	<b>Workaround:</b> Configure OVS to use a single handler-thread: #ovs-vsctl set Open_vSwitch . other_config:n-handler-threads=1
	Keywords: Connection tracking, ASAP, OVS, FW steering
	Discovered in Release: 5.1-0.6.6.0
	<b>Description:</b> Running OpenVSwitch offload with high traffic throughput can cause low insertion rate due to high CPU usage.
2239894	<b>Workaround:</b> Reduce the number of combined channels of the uplink using "ethtool -L".
	Keywords: Insertion rate, ASAP2
	Discovered in Release: 5.1-0.6.6.0
	<b>Description:</b> Header rewrite action is not supported over RHEL/CentOS 7.4.
2240671	Workaround: N/A
	Keywords: ASAP, header rewrite, RHEL, RedHat, CentOS, OS
	Discovered in Release: 5.1-0.6.6.0
	<b>Description:</b> Tunnel offload (encap/decap) may cause kernel panic if nf_tables module is not probed.
2242546	<b>Workaround:</b> Make sure to probe the nf_tables module before inserting any rule.
	Keywords: Kernel v5.7, ASAP, kernel panic
	Discovered in Release: 5.1-0.6.6.0
	<b>Description:</b> IPsec packets are dropped during heavy traffic due to a bug in net/xfrm Linux Kernel.
2143007	<b>Workaround:</b> Make sure the Kernel is modified to apply the following patch: "xfrm: Fix double ESP trailer insertion in IPsec crypto offload".
	Keywords: IPsec, xfrm
	Discovered in Release: 5.1-0.6.6.0
2225952	<b>Description:</b> VF mirroring with TC policy skip_sw is not supported on

Internal Ref. Number	Issue
	RHEL/CentOS 7.4, 7.5 and 7.6 OSs.
	Workaround: N/A
	<b>Keywords:</b> ASAP <sup>2</sup> , Mirroring, RHEL, RedHat, OS
	Discovered in Release: 5.1-0.6.6.0
	<b>Description:</b> After upgrading MLNX_OFED from v5.0 or earlier, ibdev2netdev utility changes the installation prefix to /usr/sbin. Therefore, it cannot be found while found in the same SHELL environment.
2216521	<b>Workaround:</b> After installing MLNX_OFED, log out and log in again to refresh the SHELL environment.
	Keywords: ibdev2netdev
	Discovered in Release: 5.1-0.6.6.0
	<b>Description:</b> Rules with VLAN push/pop, encap/decap and header rewrite actions together are not supported.
2202520	Workaround: N/A
2202520	<b>Keywords:</b> ASAP <sup>2</sup> , SwitchDev, VLAN push/pop, encap/decap, header rewrite
	Discovered in Release: 5.1-0.6.6.0
2210752	<b>Description:</b> Switching from Legacy mode to SwitchDev mode and viceversa while TC rules exist on the NIC will result in failure.
	<b>Workaround:</b> Before attempting to switch mode, make sure to delete all TC rules on the NIC or stop OpenvSwitch.
	<b>Keywords:</b> ASAP <sup>2</sup> , Devlink, Legacy SR-IOV
	Discovered in Release: 5.1-0.6.6.0

Internal Ref. Number	Issue
2125036/21 25031	<b>Description:</b> Upgrading the MLNX_OFED from an UPSTREAM_LIBS based version to an MLNX_LIBS based version fails unless the driver is

Internal Ref. Number	Issue
	uninstalled and then re-installed.
	<b>Workaround:</b> Make sure to uninstall and re-install MLNX_OFED to complete the upgrade.
	Keywords: Installation, UPSTREAM_LIBS, MLNX_LIBS
	Discovered in Release: 5.0-2.1.8.0
	<b>Description:</b> hns_roce warning messages will appear in the dmesg after reboot on Euler2 SP3 OSs.
2105447	Workaround: N/A
	Keywords: hns_roce, dmesg, Euler
	Discovered in Release: 5.0-2.1.8.0
	<b>Description:</b> Multiple driver restarts may cause IPoIB soft lockup.
2110221	Workaround: N/A
2110321	Keywords: Driver restart, IPolB
	Discovered in Release: 5.0-2.1.8.0
	<b>Description:</b> On kernels 4.10-4.14, when Geneve tunnel's remote endpoint is defined using IPv6, packets larger than MTU are not fragmented, resulting in no traffic sent.
2112251	Workaround: Define geneve tunnel's remote endpoint using IPv4.
	Keywords: Kernel, Geneve, IPv4, IPv6, MTU, fragmentation
	Discovered in Release: 5.0-2.1.8.0
	<b>Description:</b> A kernel panic may occur over RH8.0-4.18.0-80.el8.x86_64 OS when opening kTLS offload connection due to a bug in kernel TLS stack.
2102902	Workaround: N/A
	Keywords: TLS offload, mlx5e
	Discovered in Release: 5.0-2.1.8.0
2111534	<b>Description:</b> A Kernel panic may occur over Ubuntu19.04-5.0.0-38-generic OS when opening kTLS offload connection due to a bug in the

Internal Ref. Number	Issue
	Kernel TLS stack.
	Workaround: N/A
	Keywords: TLS offload, mlx5e
	Discovered in Release: 5.0-2.1.8.0
	<b>Description:</b> An internal error might take place in the firmware when performing any of the following in VF LAG mode, when at least one VF of either PF is still bound/attached to a VM.
2035950	<ol> <li>Removing PF from the bond (using ifdown, ip link or any other function)</li> <li>Attempting to disable SR-IOV</li> </ol>
	Workaround: N/A
	Keywords: VF LAG, binding, firmware, FW, PF, SR-IOV
	Discovered in Release: 5.0-1.0.0.0
	<b>Description:</b> When working with OSs with Kernel v4.10, bonding module does not allow setting MTUs larger than 1500 on a bonding interface.
2044544	Workaround: Upgrade your Kernel version to v4.11 or above.
	Keywords: Bonding, MTU, Kernel
	Discovered in Release: 5.0-1.0.0.0
	<b>Description:</b> Libibverbs dependencies are removed during OFED installation, requiring manual installation of libraries that OFED does not reinstall.
1882932	Workaround: Manually install missing packages.
	Keywords: libibverbs, installation
	Discovered in Release: 5.0-1.0.0.0
2058535	<b>Description:</b> ibdev2netdev command returns duplicate devices with different ports in SwitchDev mode.
	<b>Workaround:</b> Use /opt/mellanox/iproute2/sbin/rdma link show command instead.

Internal Ref. Number	Issue
	Keywords: ibdev2netdev
	Discovered in Release: 5.0-1.0.0.0
	<b>Description:</b> In RHEL/CentOS 7.2 OSs, adding drop rules when act_gact is not loaded may cause a kernel crash.
2072568	<b>Workaround:</b> Preload all needed modules to avoid such a scenario (cls_flower, act_mirred, act_gact, act_tunnel_key and act_vlan).
	Keywords: RHEL/CentOS 7.2, Kernel 4.9, call trace, ASAP
	Discovered in Release: 5.0-1.0.0.0
	<b>Description:</b> VF LAG configuration is not supported when the NUM_OF_VFS configured in mlxconfig is higher than 64.
2093698	Workaround: N/A
2093698	Keywords: VF LAG, SwitchDev mode, ASAP
	Discovered in Release: 5.0-1.0.0.0
	<b>Description:</b> Devlink health dumps are not supported on kernels lower than v5.3.
	Workaround: N/A
	<b>Keywords:</b> Devlink, health report, dump
	Discovered in Release: 5.0-1.0.0.0
	<b>Description:</b> Sending packets larger than MTU is not supported when working with OVS-DPDK.
2000590	Workaround: N/A
	Keywords: MTU, OVS-DPDK
	Discovered in Release: 5.0-1.0.0.0
2062900	<b>Description:</b> Moving VF from SwitchDev mode to Legacy mode while the representor is being used by OVS-DPDK results in a segmentation fault.
	<b>Workaround:</b> To move VF to Legacy mode with no error, make sure to delete the ports from the OVS.
	Keywords: SwitchDev, Legacy, representor, OVS-DPDK

Internal Ref. Number	Issue
	Discovered in Release: 5.0-1.0.0.0
	<b>Description:</b> Huge pages configuration is lost each time the server is configured.
2075942	<b>Workaround:</b> Re-configure the huge pages after each reboot, or configure them as a kernel parameter.
	Keywords: Huge pages, reboot, OVS-DPDK
	Discovered in Release: 5.0-1.0.0.0
	<b>Description:</b> MLNX_OFED cannot be installed on Debian 9.11 OS in SwitchDev mode.
2067012	Workaround: Install OFED with the flagadd-kernel-support.
	Keywords: ASAP, SwitchDev, Debian, Kernel
	Discovered in Release: 5.0-1.0.0.0
2036572	<b>Description:</b> When using a thread domain and the lockless rdma-core ibv_post_send path, there is an additional CPU penalty due to required barriers around the device MMIO buffer that were omitted in MLNX_OFED.
2030372	Workaround: N/A
	Keywords: rdma-core, write-combining, MMIO buffer
	Discovered in Release: 5.0-1.0.0.0

Internal Ref. Number	Issue
-	<b>Description:</b> The argparse module is installed by default in Python versions =>2.7 and >=3.2. In case an older Python version is used, the argparse module is not installed by default.
	Workaround: Install the argparse module manually.

Internal Ref. Number	Issue
	Keywords: Python, MFT, argparse, installation
	Discovered in Release: 4.7-3.2.9.0
	<b>Description:</b> Running mlxfwreset or unloading mlx5_core module while contrak flows are offloaded may cause a call trace in the kernel.
1997230	<b>Workaround:</b> Stop OVS service before calling mlxfwreset or unloading mlx5_core module.
	Keywords: Contrak, ASAP, OVS, mlxfwrest, unload
	Discovered in Release: 4.7-3.2.9.0
	<b>Description</b> : Moving 2 ports to SwitchDev mode in parallel is not supported.
1955352	Workaround: N/A
	Keywords: ASAP, SwitchDev
	Discovered in Release: 4.7-3.2.9.0
	<b>Description:</b> VxLAN IPv6 offload is not supported over CentOS/RHEL v7.2 OSs.
1979958	Workaround: N/A
	Keywords: Tunnel, VXLAN, ASAP, IPv6
	Discovered in Release: 4.7-3.2.9.0
	<b>Description:</b> PRIO_TAG_REQUIRED_EN configuration is not supported and may cause call trace.
1991710	Workaround: N/A
1991710	Keywords: ASAP, PRIO_TAG, mstconfig
	Discovered in Release: 4.7-3.2.9.0
1967866	<b>Description:</b> Enabling ECMP offload requires the VFs to be unbound and VMs to be shut down.
	Workaround: N/A
	<b>Keywords:</b> ECMP, Multipath, ASAP <sup>2</sup>

Internal Ref. Number	Issue
	Discovered in Release: 4.7-3.2.9.0
	<b>Description:</b> On Ubuntu, Debian and RedHat 8 and above OSS, parsing the mfa2 file using the mstarchive might result in a segmentation fault.
	<b>Workaround:</b> Use mlxarchive to parse the mfa2 file instead.
	<b>Keywords:</b> MFT, mfa2, mstarchive, mlxarchive, Ubuntu, Debian, RedHat, operating system
	Discovered in Release: 4.7-1.0.0.1
	<b>Description:</b> MLNX_OFED does not support XDP features on RedHat 7 OS, despite the declared support by RedHat.
1840288	Workaround: N/A
1840288	Keywords: XDP, RedHat
	Discovered in Release: 4.7-1.0.0.1
	<b>Description:</b> When using mlx5dv_dr API for flow creation, for flows which execute the "encapsulation" action or "push vlan" action, metadata C registers will be reset to zero.
1821235	<b>Workaround:</b> Use the both actions at the end of the flow process.
	Keywords: Flow steering
	Discovered in Release: 4.7-1.0.0.1
	<b>Description:</b> mlnx_tune script does not support python3 interpreter.
	<b>Workaround:</b> Run mlnx_tune with python2 interpreter only.
	Keywords: mlnx_tune, python3, python2
	Discovered in Release: 4.7-1.0.0.1

Internal Ref. Number	Issue
1504785	<b>Description:</b> A lost interrupt issue in pass-through virtual machines may prevent the driver from loading, followed by printing managed pages errors to the dmesg.

Internal Ref. Number	Issue
	Workaround: Restart the driver.
	Keywords: VM, virtual machine
	Discovered in Release: 4.6-1.0.1.1
	<b>Description:</b> Unbinding PFs on LAG devices results in a "Failed to modify QP to RESET" error message.
1764415	Workaround: N/A
	Keywords: RoCE LAG, unbind, PF, RDMA
	Discovered in Release: 4.6-1.0.1.1
1806565	<b>Description:</b> RoCE default GIDs v1 and v2 are derived from the MAC address of the corresponding netdevice's PCI function, and they resemble the IPv6 address. However, in systems where the IPv6 link local address generated does not depend on the MAC address, RoCEv2 default GID should not be used.
1806565	Workaround: Use RoCEv2 default GID.
	Keywords: RoCE
	Discovered in Release: 4.6-1.0.1.1
	<b>Description:</b> Aging is not functional on bond device in RHEL 7.6.
	Workaround: N/A
-	<b>Keywords:</b> VF LAG, ASAP <sup>2</sup>
	Discovered in Release: 4.6-1.0.1.1
	<b>Description:</b> In VF LAG mode, outgoing traffic in load balanced mode is according to the origin ring, thus, half of the rings will be coupled with port 1 and half with port 2. All the traffic on the same ring will be sent from the same port.
- 1747774	Workaround: N/A
	<b>Keywords:</b> VF LAG, ASAP <sup>2</sup>
	Discovered in Release: 4.6-1.0.1.1

Internal Ref. Number	Issue
	<b>Description:</b> A bonding bug found in Kernels 4.12 and 4.13 may cause a slave to become permanently stuck in BOND_LINK_FAIL state. As a result, the following message may appear in dmesg: bond: link status down for interface eth1, disabling it in 100 ms
1753629	Workaround: N/A
	Keywords: Bonding, slave
	Discovered in Release: 4.6-1.0.1.1
	<b>Description:</b> Uninstalling MLNX_OFED automatically results in the uninstallation of several libraries that are included in the MLNX_OFED package, such as InfiniBand-related libraries.
1712068	<b>Workaround:</b> If these libraries are required, reinstall them using the local package manager (yum/dnf).
	Keywords: MLNX_OFED libraries
	Discovered in Release: 4.6-1.0.1.1
	<b>Description:</b> Due to changes in libraries, MFT v4.11.0 and below are not forward compatible with MLNX_OFED v4.6-1.0.0.0 and above. Therefore, with MLNX_OFED v4.6-1.0.0.0 and above, it is recommended to use MFT v4.12.0 and above.
-	Workaround: N/A
	Keywords: MFT compatible
	Discovered in Release: 4.6-1.0.1.1
	<b>Description:</b> On ConnectX-4 HCAs, GID index for RoCE v2 is inconsistent when toggling between enabled and disabled interface modes.
1730840	Workaround: N/A
	Keywords: RoCE v2, GID
	Discovered in Release: 4.6-1.0.1.1
1717428	<b>Description</b> : On kernels 4.10-4.14, MTUs larger than 1500 cannot be set for a GRE interface with any driver (IPv4 or IPv6).
	<b>Workaround</b> : Upgrade your kernel to any version higher than v4.14.

Internal Ref. Number	Issue
	<b>Keywords:</b> Fedora 27, gretap, ip_gre, ip_tunnel, ip6_gre, ip6_tunnel
	Discovered in Release: 4.6-1.0.1.1
	<b>Description</b> : Driver reload takes several minutes when a large number of VFs exists.
1748343	Workaround: N/A
	Keywords: VF, SR-IOV
	Discovered in Release: 4.6-1.0.1.1
	<b>Description</b> : Running heavy traffic (such as 'ping flood') while bringing up and down other mlx5 interfaces may result in "INFO: rcu_preempt dectected stalls on CPUS/tasks:" call traces.
1733974	Workaround: N/A
	Keywords: mlx5
	Discovered in Release: 4.6-1.0.1.1
	<b>Description</b> : On ConnectX-6 HCAs and above, an attempt to configure advertisement (any bitmap) will result in advertising the whole capabilities.
-	Workaround: N/A
	Keywords: 200Gb/s, advertisement, Ethtool
	Discovered in Release: 4.6-1.0.1.1

Internal Ref. Number	Issue
1699289	<b>Description:</b> HW LRO feature is disabled OOB, which results in increased CPU utilization on the Receive side. On ConnectX-5 adapter cards and above, this causes a bandwidth drop for a few streams.
	Workaround: Make sure to enable HW LRO in the driver: ethtool -k <intf> lro ethtoolset-priv-flag <intf> hw_lro on</intf></intf>
	<b>Keywords</b> : HW LRO, ConnectX-5 and above

Internal Ref. Number	Issue
	Discovered in Release: 4.5-1.0.1.0
	<b>Description</b> : Attempting to allocate an excessive number of VFs per PF in operating systems with kernel versions below v4.15 might fail due to a known issue in the Kernel.
1403313	<b>Workaround</b> : Make sure to update the Kernel version to v4.15 or above.
	Keywords: VF, PF, IOMMU, Kernel, OS
	Discovered in Release: 4.5-1.0.1.0
	<b>Description</b> : NEO-Host is not supported on the following OSs:
-	<ul> <li>SLES12 SP3</li> <li>SLES12 SP4</li> <li>SLES15</li> <li>Fedora 28</li> <li>RHEL7.1</li> <li>RHEL7.4 ALT (Pegas1.0)</li> <li>REL 7.5</li> <li>RHEL7.6</li> <li>XenServer 4.9</li> </ul>
	Workaround: N/A
	Keywords: NEO-Host, operating systems
	Discovered in Release: 4.5-1.0.1.0
	<b>Description</b> : On SLES 12 SP1 OSs, a kernel tracepoint issue may cause undefined behavior when inserting a kernel module with a wrong parameter.
1521877	Workaround: N/A
	<b>Keywords</b> : mlx5 driver, SLES 12 SP1
	Discovered in Release: 4.5-1.0.1.0

# User Manual

- Introduction
- Installation
- Features Overview and Configuration
- <u>Programming</u>
- InfiniBand Fabric Utilities
- <u>Troubleshooting</u>
- <u>Common Abbreviations and Related Documents</u>

# Introduction

This manual is intended for system administrators responsible for the installation, configuration, management and maintenance of the software and hardware of VPI (InfiniBand, Ethernet) adapter cards. It is also intended for application developers.

NVIDIA OFED is a single Virtual Protocol Interconnect (VPI) software stack which operates across all NVIDIA network adapter solutions supporting the following uplinks to servers:

Uplink/Adapter Card	Driver Name	Uplink Speed
BlueField-2	mlx5	<ul> <li>InfiniBand: SDR, FDR, EDR, HDR</li> <li>Ethernet: 1GbE, 10GbE, 25GbE, 40GbE, 50GbE<sup>2</sup>, 100GbE<sup>2</sup></li> </ul>
BlueField		<ul> <li>InfiniBand: SDR, QDR, FDR, FDR10, EDR</li> <li>Ethernet: 1GbE, 10GbE, 25GbE, 40GbE, 50GbE, 100GbE</li> </ul>

Uplink/Adapter Card	Driver Name	Uplink Speed
ConnectX-7		<ul> <li>InfiniBand: EDR, HDR100, HDR, NDR200, NDR</li> <li>Ethernet: 1GbE, 10GbE, 25GbE, 40GbE, 50GbE<sup>2</sup>, 100GbE<sup>2</sup>, 200GbE<sup>3</sup></li> </ul>
ConnectX-6 Lx		• Ethernet: 1GbE, 10GbE, 25GbE, 40GbE, 50GbE <sup>2</sup>
ConnectX-6 Dx	-	<ul> <li>Ethernet: 10GbE, 25GbE, 40GbE, 50GbE<sup>2</sup>, 100GbE<sup>2</sup>, 200GbE<sup>2</sup></li> </ul>
ConnectX-6		<ul> <li>InfiniBand: SDR, FDR, EDR, HDR</li> <li>Ethernet: 10GbE, 25GbE, 40GbE, 50GbE<sup>2</sup>, 100GbE<sup>2</sup>, 200GbE<sup>2</sup></li> </ul>
ConnectX- 5/ConnectX-5 Ex		<ul> <li>InfiniBand: SDR, QDR, FDR, FDR10, EDR</li> <li>Ethernet: 1GbE, 10GbE, 25GbE, 40GbE, 50GbE, 100GbE</li> </ul>
ConnectX-4 Lx		• Ethernet: 1GbE, 10GbE, 25GbE, 40GbE, 50GbE
ConnectX-4		<ul> <li>InfiniBand: SDR, QDR, FDR, FDR10, EDR</li> <li>Ethernet: 1GbE, 10GbE, 25GbE, 40GbE, 50GbE, 56GbE<sup>1</sup>, 100GbE</li> </ul>

- 1. 56GbE is an NVIDIA proprietary link speed and can be achieved while connecting an NVIDIA adapter card to NVIDIA SX10XX switch series or when connecting an NVIDIA adapter card to another NVIDIA adapter card.
- 2. Speed that supports both NRZ and PAM4 modes in Force mode and Auto-Negotiation mode.
- 3. Speed that supports PAM4 mode only.

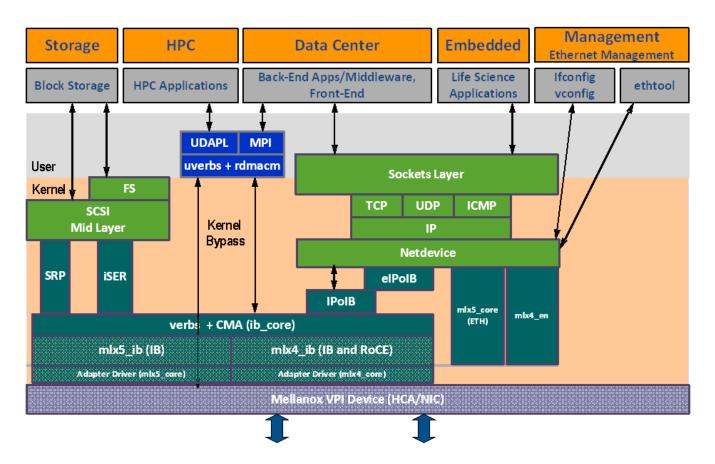
All NVIDIA network adapter cards are compatible with OpenFabrics-based RDMA protocols and software and are supported by major operating system distributions.

NVIDIA OFED is certified with the following products:

- NVIDIA Messaging Accelerator (VMA<sup>™</sup>) software: Socket acceleration library that performs OS bypass for standard socket-based applications.
   Please note, VMA support is provided separately from NVIDIA OFED support. For further information, please refer to the VMA documentation (docs.nvidia.com/networking/category/vma).
- NVIDIA Unified Fabric Manager (UFM®) software: Powerful platform for managing demanding scale-out computing fabric environments, built on top of the OpenSM industry standard routing engine.
- Fabric Collective Accelerator (FCA)—FCA is a NVIDIA MPI-integrated software package that utilizes CORE-Direct technology for implementing the MPI collectives communications.

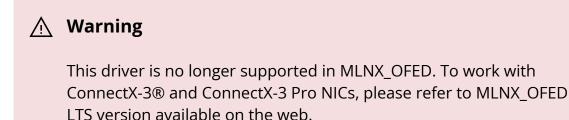
# **Stack Architecture**

The figure below shows a diagram of the NVIDIA OFED stack, and how upper layer protocols (ULPs) interface with the hardware and with the kernel and userspace. The application level also shows the versatility of markets that NVIDIA OFED applies to.



The following subsections briefly describe the various components of the NVIDIA OFED stack.

#### mlx4 VPI Driver



#### mlx5 Driver

mlx5 is the low-level driver implementation for the Connect-IB® and ConnectX-4 and above adapters designed by NVIDIA. ConnectX-4 and above adapter cards operate as a VPI adapter (Infiniband and Ethernet). The mlx5 driver is comprised of the following kernel modules:

### <u>∧</u> Warning

Please note that Connect-IB card is no longer supported in MLNX\_OFED. To work with this card, please refer to MLNX\_OFED LTS version available on the web.

#### mlx5\_core

Acts as a library of common functions (e.g. initializing the device after reset) required by ConnectX-4 and above adapter cards. mlx5\_core driver also implements the Ethernet interfaces for ConnectX-4 and above. mlx5 drivers do not require the mlx5\_en module as the Ethernet functionalities are built-in in the mlx5\_core module.

#### mlx5\_ib

Handles InfiniBand-specific functions and plugs into the InfiniBand mid layer.

#### libmlx5

libmlx5 is the provider library that implements hardware specific user-space functionality. If there is no compatibility between the firmware and the driver, the driver will not load and a message will be printed in the dmesg.

The following are the libmlx5 Legacy and RDMA-Core environment variables:

- MLX5\_FREEZE\_ON\_ERROR\_CQE
  - Causes the process to hang in a loop of completion with error, which is not flushed with error or retry exceeded occurs/
  - Otherwise disabled
- MLX5\_POST\_SEND\_PREFER\_BF
  - Configures every work request that can use blue flame will use blue flame
- Otherwise, blue flame depends on the size of the message and inline indication in the packet

- MLX5\_SHUT\_UP\_BF
  - Disables blue flame feature
  - Otherwise, do not disable
- MLX5\_SINGLE\_THREADED
  - All spinlocks are disabled
  - Otherwise, spinlocks enabled
  - Used by applications that are single threaded and would like to save the overhead of taking spinlocks.
- MLX5\_CQE\_SIZE
  - 64—completion queue entry size is 64 bytes (default)
  - 128—completion queue entry size is 128 bytes
- MLX5\_SCATTER\_TO\_CQE
  - Small buffers are scattered to the completion queue entry and manipulated by the driver. Valid for RC transport.
  - Default is 1, otherwise disabled

The following are libmlx5 **Legacy** only environment variables:

- MLX5\_ENABLE\_CQE\_COMPRESSION
  - Saves PCIe bandwidth by compressing a few CQEs into a smaller amount of bytes on PCIe. Setting this variable enables CQE compression.
  - Default value 0 (disabled)
- MLX5\_RELAXED\_PACKET\_ORDERING\_ON See "<u>Out-of-Order (OOO) Data Placement</u>" section.

#### **Mid-layer Core**

Core services include management interface (MAD), connection manager (CM) interface, and Subnet Administrator (SA) interface. The stack includes components for both usermode and kernel applications. The core services run in the kernel and expose an interface to user-mode for verbs, CM and management.

### **Upper Layer Protocols (ULPs)**

### IP over IB (IPoIB)

The IP over IB (IPoIB) driver is a network interface implementation over InfiniBand. IPoIB encapsulates IP datagrams over an InfiniBand connected or datagram transport service. IPoIB pre-appends the IP datagrams with an encapsulation header and sends the outcome over the InfiniBand transport service. The transport service is Unreliable Datagram (UD) by default, but it may also be configured to be Reliable Connected (RC), in case RC is supported. The interface supports unicast, multicast and broadcast. For details, see "IP over InfiniBand (IPoIB)" section.

### iSCSI Extensions for RDMA (iSER)

iSCSI Extensions for RDMA (iSER) extends the iSCSI protocol to RDMA. It permits data to be transferred directly into and out of SCSI buffers without intermediate data copies. For further information, please refer to "<u>iSCSI Extensions for RDMA (iSER)</u>" section.

### SCSI RDMA Protocol (SRP)

SCSI RDMA Protocol (SRP) is designed to take full advantage of the protocol offload and RDMA features provided by the InfiniBand architecture. SRP allows a large body of SCSI software to be readily used on InfiniBand architecture. The SRP driver—known as the SRP Initiator—differs from traditional low-level SCSI drivers in Linux. The SRP Initiator does not control a local HBA; instead, it controls a connection to an I/O controller—known as the SRP Target—to provide access to remote storage devices across an InfiniBand fabric. The SRP Target resides in an I/O unit and provides storage services. See "<u>SRP—SCSI</u> <u>RDMA Protocol</u>" section.

### User Direct Access Programming Library (uDAPL)

User Direct Access Programming Library (uDAPL) is a standard API that promotes data center application data messaging performance, scalability, and reliability over RDMA interconnects InfiniBand and RoCE. The uDAPL interface is defined by the DAT collaborative. This release of the uDAPL reference implementation package for both DAT 1.2 and 2.0 specification is timed to coincide with OFED release of the Open Fabrics (openfabrics.org) software stack.

#### MPI

Message Passing Interface (MPI) is a library specification that enables the development of parallel software libraries to utilize parallel computers, clusters, and heterogeneous networks. NVIDIA OFED includes the following MPI implementation over InfiniBand:

• Open MPI – an open source MPI-2 implementation by the Open MPI Project

NVIDIA OFED also includes MPI benchmark tests such as OSU BW/LAT, Intel MPI BeBenchmarkand Presta.

#### InfiniBand Subnet Manager

All InfiniBand-compliant ULPs require a proper operation of a Subnet Manager (SM) running on the InfiniBand fabric, at all times. An SM can run on any node or on an IB switch. OpenSM is an InfiniBand-compliant Subnet Manager, and it is installed as part of NVIDIA OFED<sup>1</sup>.

1. OpenSM is disabled by default. See "<u>OpenSM</u>" section for details on enabling it.

#### **Diagnostic Utilities**

NVIDIA OFED includes the following two diagnostic packages for use by network and data center managers:

- ibutils—NVIDIA diagnostic utilities
- infiniband-diags—OpenFabrics Alliance InfiniBand diagnostic tools

#### **NVIDIA Firmware Tools (MFT)**

The NVIDIA Firmware Tools package is a set of firmware management tools for a single InfiniBand node. MFT can be used for:

- Generating a standard or customized NVIDIA firmware image
- Burning a firmware image to a single InfiniBand node

MFT includes a set of tools used for performing firmware update and configuration, as well as debug and diagnostics, and provides MST service. For the full list of available tools within MFT, please refer to MFT documentation (docs.nvidia.com/networking/category/mft).

## **Package Contents**

# **ISO Image**

NVIDIA OFED for Linux (MLNX\_OFED\_LINUX) is provided as ISO images or as a tarball, one per supported Linux distribution and CPU architecture, that includes *source code* and *binary* RPMs, firmware, utilities, and documentation. The ISO image contains an installation script (called mlnxofedinstall) that performs the necessary steps to accomplish the following:

- Discover the currently installed kernel
- Uninstall any InfiniBand stacks that are part of the standard operating system distribution or another vendor's commercial stack
- Install the MLNX\_OFED\_LINUX binary RPMs (if they are available for the current kernel)
- Identify the currently installed InfiniBand HCAs and perform the required firmware updates

### **Software Components**

MLNX\_OFED\_LINUX contains the following software components:

• NVIDIA Host Channel Adapter Drivers

o mlx5

- mlx5\_ib
- mlx5\_core (includes Ethernet)
- Mid-layer core
  - Verbs, MADs, SA, CM, CMA, uVerbs, uMADs
- Upper Layer Protocols (ULPs)

- IPoIB, SRP Initiator and SRP
- MPI
  - Open MPI stack supporting the InfiniBand, RoCE and Ethernet interfaces
  - MPI benchmark tests (OSU BW/LAT, Intel MPI Benchmark, Presta)
- OpenSM: InfiniBand Subnet Manager
- Utilities
  - Diagnostic tools
  - Performance tests
  - Sysinfo (see Sysinfo User Manual)
- Firmware tools (MFT)
- Source code for all the OFED software modules (for use under the conditions mentioned in the modules' LICENSE files)
- Documentation

### Firmware

The ISO image includes the following firmware item:

• mlnx-fw-updater RPM/DEB package, which contains firmware binaries for supported devices (using mlxfwmanager tool).

### **Directory Structure**

The ISO image of MLNX\_OFED\_LINUX contains the following files and directories:

• mlnxofedinstall—the MLNX\_OFED\_LINUX installation script.

- ofed\_uninstall.sh—This is the MLNX\_OFED\_LINUX un-installation script.
- <RPMS folders>—Directory of binary RPMs for a specific CPU architecture.
- src/—Directory of the OFED source tarball.

### <u>∧</u> Warning

MLNX\_OFED includes the OFED source RPM packages used as a build platform for kernel code but does not include the sources of NVIDIA proprietary packages.

- mlnx\_add\_kernel\_support.sh—Script required to rebuild MLNX\_OFED\_LINUX for customized kernel version on supported Linux Distribution
- RPM based—A script required to rebuild MLNX\_OFED\_LINUX for customized kernel version on supported RPM-based Linux Distribution
- docs/—Directory of NVIDIA OFED related documentation

### **Module Parameters**

#### mlx5\_core Module Parameters

The mlx5\_core module supports a single parameter used to select the profile which defines the number of resources supported.

prof_sel	The parameter name for selecting the profile. The supported values for profiles are:
	<ul> <li>0—for medium resources, medium performance</li> <li>1—for low resources</li> </ul>

	• 2—for high performance (int) (default)
guids	charp
node_guid	guids configuration. This module parameter will be obsolete!
debug_mask	debug_mask: 1 = dump cmd data, 2 = dump cmd exec time, 3 = both. Default=0 (uint)
probe_vf	probe VFs or not, 0 = not probe, 1 = probe. Default = 1 (bool)
num_of_grou ps	Controls the number of large groups in the FDB flow table. Default=4; Range=1-1024

#### ib\_core Parameters

send_queue_size	Size of send queue in number of work requests (int)
recv_queue_size	Size of receive queue in number of work requests (int)
force_mr	Force usage of MRs for RDMA READ/WRITE operations (bool)
roce_v1_noncompat_gi d	Default GID auto configuration (Default: yes) (bool)

### ib\_ipoib Parameters

max_nonsrq_c onn_qp	Max number of connected-mode QPs per interface (applied only if shared receive queue is not available) (int)
mcast_debug_l evel	Enable multicast debug tracing if > 0 (int)
send_queue_si ze	Number of descriptors in send queue (int)
recv_queue_si ze	Number of descriptors in receive queue (int)
debug_level	Enable debug tracing if > 0 (int)
ipoib_enhance d	Enable IPoIB enhanced for capable devices (default = 1) (0-1) (int)

# **Device Capabilities**

Normally, an application needs to query the device capabilities before attempting to create a resource. It is essential for the application to be able to operate over different devices with different capabilities.

Specifically, when creating a QP, the user needs to specify the maximum number of outstanding work requests that the QP supports. This value should not exceed the queried capabilities. However, even when you specify a number that does not exceed the queried capability, the verbs can still fail since some other factors such as the number of scatter/gather entries requested, or the size of the inline data required, affect the maximum possible work requests. Hence an application should try to decrease this size (halving is a good new value) and retry until it succeeds.

# Installation

This chapter describes how to install and test the NVIDIA OFED for Linux package on a single host machine with NVIDIA InfiniBand and/or Ethernet adapter hardware installed.

The chapter contains the following sections:

- Hardware and Software Requirements
- Downloading the Drivers
- Installing MLNX\_OFED
- <u>Uninstall</u>
- <u>Updating Firmware After Installation</u>
- UEFI Secure Boot
- Performance Tuning

# Features Overview and Configuration

### **Marning**

It is recommended to enable the "above 4G decoding" BIOS setting for features that require large amount of PCIe resources.

Such features are: SR-IOV with numerous VFs, PCIe Emulated Switch, and Large BAR Requests.

The chapter contains the following sections:

- Ethernet Network
- InfiniBand Network
- <u>Storage Protocols</u>
- <u>Virtualization</u>
- <u>Resiliency</u>
- Docker Containers
- <u>HPC-X</u>
- Fast Driver Unload

• OVS Offload Using ASAP<sup>2</sup> Direct

# Programming

### <u>∧</u> Warning

This chapter is aimed for application developers and expert users that wish to develop applications over MLNX\_OFED.

## **Raw Ethernet Programming**

Raw Ethernet programming enables writing an application that bypasses the kernel stack. To achieve this, packet headers and offload options need to be provided by the application.

For a basic example on how to use Raw Ethernet programming, refer to the <u>Raw Ethernet</u> <u>Programming: Basic Introduction—Code Example</u> Community post.

# **Packet Pacing**

Packet pacing is a raw Ethernet sender feature that enables controlling the rate of each QP, per send queue.

For a basic example on how to use packet pacing per flow over libibverbs, refer to <u>Raw</u> <u>Ethernet Programming: Packet Pacing—Code Example</u> Community post.

# **TCP Segmentation Offload (TSO)**

TCP Segmentation Offload (TSO) enables the adapter cards to accept a large amount of data with a size greater than the MTU size. The TSO engine splits the data into separate packets and inserts the user-specified L2/L3/L4 headers automatically per packet. With the usage of TSO, CPU is offloaded from dealing with a large throughput of data. To be able to program that on the sender side, refer to the <u>Raw Ethernet Programming:</u> <u>TSO—Code Example</u> Community post.

### **ToS Based Steering**

ToS/DSCP is an 8-bit field in the IP packet that enables different service levels to be assigned to network traffic. This is achieved by marking each packet in the network with a DSCP code and appropriating the corresponding level of service to it. To be able to steer packets according to the ToS field on the receiver side, refer to the <u>Raw Ethernet Programming: ToS—Code Example</u> Community post.

### **Flow ID Based Steering**

Flow ID based steering enables developing a code that will steer packets using flow ID when developing Raw Ethernet over verbs. For more information on flow ID based steering, refer to the <u>Raw Ethernet Programming: Flow ID Steering</u>—Code Example Community post.

### **VXLAN Based Steering**

VXLAN based steering enables developing a code that will steer packets using the VXLAN tunnel ID when developing Raw Ethernet over verbs. For more information on VXLAN based steering, refer to the <u>Raw Ethernet Programming: VXLAN Steering—Code Example</u> Community post.

### **Device Memory Programming**

### 🕂 Warning

This feature is supported on ConnectX-5/ConnectX-5 Ex adapter cards and above only.

Device Memory is an API that allows using on-chip memory located on the device as a data buffer for send/receive and RDMA operations. The device memory can be mapped and accessed directly by user and kernel applications, and can be allocated in various sizes, registered as memory regions with local and remote access keys for performing the send/receive and RDMA operations.

Using the device memory to store packets for transmission can significantly reduce transmission latency compared to the host memory.

# **Device Memory Programming Model**

The new API introduces a similar procedure to the host memory for sending packets from the buffer:

- ibv\_alloc\_dm()/ibv\_free\_dm() to allocate/free device memory
- ibv\_reg\_dm\_mr to register the allocated device memory buffer as a memory region and get a memory key for local/remote access by the device
- ibv\_memcpy\_to\_dm to copy data to a device memory buffer
- ibv\_memcpy\_from\_dm to copy data from a device memory buffer
- ibv\_post\_send/ibv\_post\_receive to request the device to perform a send/receive operation using the memory key

For examples, see <u>Device Memory</u>.

## **RDMA-CM QP Timeout Control**

RDMA-CM QP Timeout Control feature enables users to control the QP timeout for QPs created with RDMA-CM.

A new option in 'rdma\_set\_option' function has been added to enable overriding calculated QP timeout, in order to provide QP attributes for QP modification. To achieve that, rdma\_set\_option() should be called with the new flag RDMA\_OPTION\_ID\_ACK\_TIMEOUT. Example:

rdma\_set\_option(cma\_id, RDMA\_OPTION\_ID, RDMA\_OPTION\_ID\_ACK\_TIMEOUT, &timeout, sizeof(timeout));

# **RDMA-CM Application Managed QP**

Applications which do not create a QP through rdma\_create\_qp() may want to postpone the ESTABLISHED event on the passive side, to let the active side complete an applicationspecific connection establishment phase. For example, modifying the init state of the QP created by the application to RTR state, or make some preparations for receiving messages from the passive side. The feature returns a new event on the active side: CONNECT\_RESPONSE, instead of ESTABLISHED, if id->qp==NULL. This gives the application a chance to perform the extra connection setup. Afterwards, the new rdma\_establish() API should be called to complete the connection and generate an ESTABLISHED event on the passive side.

In addition, this feature exposes the 'rdma\_init\_qp\_attr' function in librdmacm API, which enables applications to get the parameters for creating Address Handler (AH) or control QP attributes after its creation.

# **InfiniBand Fabric Utilities**

This section first describes common configuration, interface, and addressing for all the tools in the package.

# **Common Configuration, Interface and Addressing**

# **Topology File (Optional)**

An InfiniBand fabric is composed of switches and channel adapter (HCA/TCA) devices. To identify devices in a fabric (or even in one switch system), each device is given a GUID (a MAC equivalent). Since a GUID is a non-user-friendly string of characters, it is better to alias it to a meaningful, user-given name. For this objective, the IB Diagnostic Tools can be provided with a "topology file", which is an optional configuration file specifying the IB

fabric topology in user-given names.

For diagnostic tools to fully support the topology file, the user may need to provide the local system name (if the local hostname is not used in the topology file). To specify a topology file to a diagnostic tool use one of the following two options:

- 1. On the command line, specify the file name using the option '-t <topology file name>'
- 2. Define the environment variable IBDIAG\_TOPO\_FILE

To specify the local system name to an diagnostic tool use one of the following two options:

- 1. On the command line, specify the system name using the option '-s <local system name>'
- 2. Define the environment variable IBDIAG\_SYS\_NAME

# **InfiniBand Interface Definition**

The diagnostic tools installed on a machine connect to the IB fabric by means of an HCA port through which they send MADs. To specify this port to an IB diagnostic tool use one of the following options:

- 1. On the command line, specify the port number using the option '-p <local port number>' (see below)
- 2. Define the environment variable IBDIAG\_PORT\_NUM

In case more than one HCA device is installed on the local machine, it is necessary to specify the device's index to the tool as well. For this use on of the following options:

- 1. On the command line, specify the index of the local device using the following option: '-i <index of local device>'
- 2. Define the environment variable IBDIAG\_DEV\_IDX

# Addressing

### <u>∧</u> Warning

This section applies to the ibdiagpath tool only. A tool command may require defining the destination device or port to which it applies.

The following addressing modes can be used to define the IB ports:

- Using a Directed Route to the destination: (Tool option '-d') This option defines a directed route of output port numbers from the local port to the destination.
- Using port LIDs: (Tool option '-l'): In this mode, the source and destination ports are defined by means of their LIDs. If the fabric is configured to allow multiple LIDs per port, then using any of them is valid for defining a port.
- Using port names defined in the topology file: (Tool option '-n')
  This option refers to the source and destination ports by the names defined in the
  topology file. (Therefore, this option is relevant only if a topology file is specified to
  the tool.) In this mode, the tool uses the names to extract the port LIDs from the
  matched topology, then the tool operates as in the '-l' option.

# **Diagnostic Utilities**

The diagnostic utilities described in this chapter provide means for debugging the connectivity and status of InfiniBand (IB) devices in a fabric.

### **Diagnostic Utilities**

Utili ty	Description
du mp _fts	Dumps tables for every switch found in an ibnetdiscover scan of the subnet. The dump file format is compatible with loading into OpenSM using the -R file -U /path/to/dump-file syntax. For further information, please refer to the tool's man page.

Utili ty	Description	
iba ddr	Can be used to show the LID and GID addresses of the specified port or the local port by default. This utility can be used as simple address resolver. For further information, please refer to the tool's man page.	
ibc ach eed it	Allows users to edit an ibnetdiscover cache created through thecache option in ibnetdiscover(8). For further information, please refer to the tool's man page.	
ibcc con fig	Supports the configuration of congestion control settings on switches and HCAs. For further information, please refer to the tool's man page.	
ibcc que ry	Supports the querying of settings and other information related to congestion control. For further information, please refer to the tool's man page.	
ibc ong est	<ul> <li>Provides static congestion analysis. It calculates routing for a given topology (topomode) or uses extracted lst/fdb files (lst-mode). Additionally, it analyzes congestion for a traffic schedule provided in a "schedule-file" or uses an automatically generated schedule of all-to-all-shift.</li> <li>To display a help message which details the tool's options, please run "/opt/ibutils2/bin/ibcongest -h".</li> <li>For further information, please refer to the tool's man page.</li> </ul>	
ibd ev2 net dev	Enables association between IB devices and ports and the associated net device. Additionally it reports the state of the net device link. For further information, please refer to the tool's man page.	
ibdi agn et (of ibu tils 2)	<ul> <li>Scans the fabric using directed route packets and extracts all the available information regarding its connectivity and devices. An ibdiagnet run performs the following stages:</li> <li>Fabric discovery</li> <li>Duplicated GUIDs detection</li> <li>Links in INIT state and unresponsive links detection</li> <li>Counters fetch</li> <li>Error counters check</li> <li>Routing checks</li> <li>Link width and speed checks</li> </ul>	

Utili ty	Description
	<ul> <li>Alias GUIDs check</li> <li>Subnet Manager check</li> <li>Partition keys check</li> <li>Nodes information</li> </ul>
	Note: This version of ibdiagnet is included in the ibutils2 package, and it is run by default after installing NVIDIA OFED. To use this ibdiagnet version, run: ibdiagnet. For further information, either: 1. Run ibdiagnet -H Or 2. Refer to <u>https://docs.mellanox.com/display/ibdiagnetUserManualv10</u>
	Traces a path between two end-points and provides information regarding the
ibdi agp ath	nodes and ports traversed along the path. It utilizes device specific health queries for the different devices along the path. The way ibdiagpath operates depends on the addressing mode used in the command line. If directed route addressing is used (dr_path flag), the local node is the source node and the route to the destination port is known apriori (for example: ibdiagpathdr_path 0,1). On the other hand, if LID-route addressing is employed,src_lid anddest_lid, then the source and destination ports of a route are specified by their LIDs. In this case, the actual path from the local port to the source port, and from the source port to the destination port, is defined by means of Subnet Management Linear Forwarding Table queries of the switch nodes along that path. Therefore, the path cannot be predicted as it may change. Example: ibdiagpathsrc_lid 1dest_lid 28 For further information, please refer to the tool's -help flag.
ibd um p	Dump InfiniBand traffic that flows to and from NVIDIA's ConnectX® family adapters InfiniBand ports. Note the following:
	<ul> <li>ibdump is not supported for Virtual functions (SR-IOV)</li> <li>Infiniband traffic sniffing is supported on all HCAs</li> </ul>
	The dump file can be loaded by the Wireshark tool for graphical traffic analysis. The following describes a workflow for local HCA (adapter) sniffing:
	1. Run ibdump with the desired options 2. Run the application that you wish its traffic to be analyzed 3. Stop ibdump (CTRL-C) or wait for the data buffer to fill (inmem-mode)

Utili ty	Description
	4. Open Wireshark and load the generated file
	To download Wireshark for a Linux or Windows environment go to <u>www.wireshark.org</u> . Notes:
	<ul> <li>Although ibdump is a Linux application, the generated .pcap file may be analyzed on either operating system.</li> <li>If one of the HCA's ports is configured as InfiniBand, ibdump requires IPoIB DMFS to be enabled. For further information, please refer to <u>Flow Steering Configuration</u> section.</li> </ul>
	For further information, please refer to the tool's man page.
ibli nki nfo	Reports link info for each port in an InfiniBand fabric, node by node. Optionally, iblinkinfo can do partial scans and limit its output to parts of a fabric. For further information, please refer to the tool's man page.
ibn etdi sco ver	Performs InfiniBand subnet discovery and outputs a human readable topology file. GUIDs, node types, and port numbers are displayed as well as port LIDs and node descriptions. All nodes (and links) are displayed (full topology). This utility can also be used to list the current connected nodes. The output is printed to the standard output unless a topology file is specified. For further information, please refer to the tool's man page.
ibn ets plit	Automatically groups hosts and creates scripts that can be run in order to split the network into sub-networks containing one group of hosts. For further information, please refer to the tool's man page.
ibn ode s	Uses the current InfiniBand subnet topology or an already saved topology file and extracts the InfiniBand nodes (CAs and switches). For further information, please refer to the tool's man page.
ibpi ng	Uses vendor mads to validate connectivity between InfiniBand nodes. On exit, (IP) ping like output is show. ibping is run as client/server. The default is to run as client. Note also that a default ping server is implemented within the kernel. For further information, please refer to the tool's man page.
ibp orts tat e	Enables querying the logical (link) and physical port states of an InfiniBand port. It also allows adjusting the link speed that is enabled on any InfiniBand port. If the queried port is a switch port, then ibportstate can be used to:

Utili ty	Description
	<ul> <li>disable, enable or reset the port</li> <li>validate the port's link width and speed against the peer port</li> </ul>
	In case of multiple channel adapters (CAs) or multiple ports without a CA/ port being specified, a port is chosen by the utility according to the following criteria:
	<ul><li>The first ACTIVE port that is found.</li><li>If not found, the first port that is UP (physical link state is LinkUp).</li></ul>
	For further information, please refer to the tool's man page.
ibq uer yer ror s	The default behavior is to report the port error counters which exceed a threshold for each port in the fabric. The default threshold is zero (0). Error fields can also be suppressed entirely. In addition to reporting errors on every port, ibqueryerrors can report the port transmit and receive data as well as report full link information to the remote port if available.
	For further information, please refer to the tool's man page.
ibr out e	Uses SMPs to display the forwarding tables—unicast (LinearForwarding- Table or LFT) or multicast (MulticastForwardingTable or MFT)—for the specified switch LID and the optional lid (mlid) range. The default range is all valid entries in the range 1 to FDBTop. For further information, please refer to the tool's man page.
ibst at	ibstat is a binary which displays basic information obtained from the local IB driver. Output includes LID, SMLID, port state, link width active, and port physical state. For further information, please refer to the tool's man page.
ibst atu s	Displays basic information obtained from the local InfiniBand driver. Output includes LID, SMLID, port state, port physical state, port width and port rate. For further information, please refer to the tool's man page.
ibs wit che s	Traces the InfiniBand subnet topology or uses an already saved topology file to extract the InfiniBand switches. For further information, please refer to the tool's man page.
ibsy sst at	Uses vendor mads to validate connectivity between InfiniBand nodes and obtain other information about the InfiniBand node. ibsysstat is run as client/ server. The default is to run as client.

Utili ty	Description		
	For further information, please refer to the tool's man page.		
ibto pod iff	<ul> <li>Compares a topology file and a discovered listing of subnet.lst/ibdiagnet.lst and reports mismatches.</li> <li>Two different algorithms provided: <ul> <li>Using the -e option is more suitable for MANY mismatches it applies less heuristics and provide details about the match</li> <li>Providing the -s, -p and -g starts a detailed heuristics that should be used when only small number of changes are expected</li> </ul> </li> <li>For further information, please refer to the tool's man page.</li> </ul>		
ibtr ace rt	Uses SMPs to trace the path from a source GID/LID to a destination GID/ LID. Each hop along the path is displayed until the destination is reached or a hop does not respond. By using the -m option, multicast path tracing can be performed between source and destination nodes. For further information, please refer to the tool's man page.		
ibv_ asy nc wat ch	Display asynchronous events forwarded to userspace for an InfiniBand device. For further information, please refer to the tool's man page.		
ibv_ dev ices	Lists InfiniBand devices available for use from userspace, including node GUIDs. For further information, please refer to the tool's man page.		
ibv_ dev info	use from userspace.		
mst flin t			

Utili ty	Description	
	For further information, please refer to the tool's man page.	
per fqu ery	Queries InfiniBand ports' performance and error counters. Optionally, it displays aggregated counters for all ports of a node. It can also reset counters after reading them or simply reset them. For further information, please refer to the tool's man page.	
saq uer y	Issues the selected SA query. Node records are queried by default. For further information, please refer to the tool's man page.	
smi nfo	Issues and dumps the output of an sminfo query in human readable format. The target SM is the one listed in the local port info or the SM specified by the optional SM LID or by the SM direct routed path. <b>Note:</b> Using sminfo for any purpose other than a simple query might result in a malfunction of the target SM. For further information, please refer to the tool's man page.	
sm par que ry	Sends SMP query for adaptive routing and private LFT features. For further information, please refer to the tool's man page.	
sm pdu mp	A general purpose SMP utility which gets SM attributes from a specified SMA. The result is dumped in hex by default. For further information, please refer to the tool's man page.	
sm pqu ery	Provides a basic subset of standard SMP queries to query Subnet management attributes such as node info, node description, switch info, and port info. For further information, please refer to the tool's man page.	

## Link Level Retransmission (LLR) in FDR Links

With the introduction of FDR 56 Gbps technology, NVIDIA enabled a proprietary technology called LLR (Link Level Retransmission) to improve the reliability of FDR links.

This proprietary LLR technology adds additional CRC checking to the data stream and retransmits portions of packets with CRC errors at the local link level. Customers should be aware of the following facts associated with LLR technology:

- Traditional methods of checking the link health can be masked because the LLR technology automatically fixes errors. The traditional IB symbol error counter will show no errors when LLR is active.
- Latency of the fabric can be impacted slightly due to LLR retransmissions. Traditional IB performance utilities can be used to monitor any latency impact.
- Bandwidth of links can be reduced if cable performance degrades and LLR retransmissions become too numerous. Traditional IB bandwidth performance utilities can be used to monitor any bandwidth impact.

Due to these factors, an LLR retransmission rate counter has been added to the ibdiagnet utility that can give end users an indication of the link health.

To monitor LLR retransmission rate:

- 1. Run ibdiagnet, no special flags required.
- 2. If the LLR retransmission rate limit is exceeded it will print to the screen.
- 3. The default limit is set to 500 and requires further investigation if exceeded.
- 4. The LLR retransmission rate is reflected in the results file /var/tmp/ibdiagnet2/ibdiagnet2.pm.

The default value of 500 retransmissions/sec has been determined by NVIDIA based on the extensive simulations and testing. Links exhibiting a lower LLR retransmission rate should not raise special concern.

### **Performance Utilities**

The performance utilities described in this chapter are intended to be used as a performance micro-benchmark.

Utili ty	Description
ib_a	Calculates the BW of RDMA Atomic transactions between a pair of machines. One
tom	acts as a server and the other as a client. The client RDMA sends atomic operation to the server and calculate the BW by sampling the CPU each time it
	operation to the server and calculate the BW by sampling the CPU each time it

Utili ty	Description
ic_b w	receive a successful completion. The test supports features such as Bidirectional, in which they both RDMA atomic to each other at the same time, change of MTU size, tx size, number of iteration, message size and more. Using the "-a" flag provides results for all message sizes. For further information, please refer to the tool's man page.
ib_a tom ic_la t	Calculates the latency of RDMA Atomic transaction of message_size between a pair of machines. One acts as a server and the other as a client. The client sends RDMA atomic operation and sample the CPU clock when it receives a successful completion, in order to calculate latency. For further information, please refer to the tool's man page.
ib_r ead _bw	Calculates the BW of RDMA read between a pair of machines. One acts as a server and the other as a client. The client RDMA reads the server memory and calculate the BW by sampling the CPU each time it receive a successful completion. The test supports features such as Bidirectional, in which they both RDMA read from each other memory's at the same time, change of MTU size, tx size, number of iteration, message size and more. Read is available only in RC connection mode (as specified in IB spec). For further information, please refer to the tool's man page.
ib_r ead _lat	Calculates the latency of RDMA read operation of message_size between a pair of machines. One acts as a server and the other as a client. They perform a ping pong benchmark on which one side RDMA reads the memory of the other side only after the other side have read his memory. Each of the sides samples the CPU clock each time they read the other side memory , in order to calculate latency. Read is available only in RC connection mode (as specified in IB spec). For further information, please refer to the tool's man page.
ib_s end _bw	Calculates the BW of SEND between a pair of machines. One acts as a server and the other as a client. The server receive packets from the client and they both calculate the throughput of the operation. The test supports features such as Bidirectional, on which they both send and receive at the same time, change of MTU size, tx size, number of iteration, message size and more. Using the "-a" provides results for all message sizes. For further information, please refer to the tool's man page.
ib_s end _lat	Calculates the latency of sending a packet in message_size between a pair of machines. One acts as a server and the other as a client. They perform a ping pong benchmark on which you send packet only if you receive one. Each of the

Utili ty	Description	
	sides samples the CPU each time they receive a packet in order to calculate the latency. Using the "-a" provides results for all message sizes. For further information, please refer to the tool's man page.	
ib_ writ e_b w	Calculates the BW of RDMA write between a pair of machines. One acts as a server and the other as a client. The client RDMA writes to the server memory and calculates the BW by sampling the CPU each time it receives a successful completion. The test supports features such as Bidirectional, in which they both RDMA write to each other at the same time, change of MTU size, tx size, number of iteration, message size and more. Using the "-a" flag provides results for all message sizes. For further information, please refer to the tool's man page.	
ib_ writ e_la t	Calculates the latency of RDMA write operation of message_size between a pair of machines. One acts as a server and the other as a client. They perform a ping pong benchmark on which one side RDMA writes to the other side memory only after the other side wrote on his memory. Each of the sides samples the CPU clock each time they write to the other side memory, in order to calculate latency. For further information, please refer to the tool's man page.	
raw _eth ern et_b w	Calculates the BW of SEND between a pair of machines. One acts as a server and the other as a client. The server receive packets from the client and they both calculate the throughput of the operation. The test supports features such as Bidirectional, on which they both send and receive at the same time, change of MTU size, tx size, number of iteration, message size and more. Using the "-a" provides results for all message sizes. For further information, please refer to the tool's man page.	
raw _eth ern et_l at	Calculates the latency of sending a packet in message_size between a pair of machines. One acts as a server and the other as a client. They perform a ping pong benchmark on which you send packet only if you receive one. Each of the sides samples the CPU each time they receive a packet in order to calculate the latency. Using the "-a" provides results for all message sizes. For further information, please refer to the tool's man page.	

## Troubleshooting

You may be able to easily resolve the issues described in this section. If a problem persists and you are unable to resolve it yourself, please contact your NVIDIA

representative or NVIDIA Support at <u>networking-support@nvidia.com</u>.

The chapter contains the following sections:

General Issues

•

- Ethernet Related Issues
- InfiniBand Related Issues
- Installation Related Issues
- Performance Related Issues
- SR-IOV Related Issues
- PXE (FlexBoot) Related Issues
- RDMA Related Issues
- Debugging Related Issues
- OVS Offload Using ASAP2 Direct Related Issues

# Common Abbreviations and Related Documents

#### **Common Abbreviations and Acronyms**

Abbreviation/ Acronym	Description
В	(Capital) 'B' is used to indicate size in bytes or multiples of bytes (e.g., 1KB = 1024 bytes, and 1MB = 1048576 bytes)
b	(Small) 'b' is used to indicate size in bits or multiples of bits (e.g., 1Kb = 1024 bits)

Abbreviation/ Acronym	Description
FW	Firmware
НСА	Host Channel Adapter
HW	Hardware
IB	InfiniBand
iSER	iSCSI RDMA Protocol
LSB	Least significant <i>byte</i>
lsb	Least significant <i>bit</i>
MSB	Most significant <i>byte</i>
msb	Most significant <i>bit</i>
NIC	Network Interface Card
SW	Software
VPI	Virtual Protocol Interconnect
IPoIB	IP over InfiniBand
PFC	Priority Flow Control
PR	Path Record
RoCE	RDMA over Converged Ethernet
SL	Service Level
SRP	SCSI RDMA Protocol
MPI	Message Passing Interface
QoS	Quality of Service
ULP	Upper Layer Protocol
VL	Virtual Lane
vHBA	Virtual SCSI Host Bus Adapter
uDAPL	User Direct Access Programming Library

#### Glossary

The following is a list of concepts and terms related to InfiniBand in general and to Subnet Managers in particular. It is included here for ease of reference, but the main reference remains the *InfiniBand Architecture Specification*.

Term	Description
Channel Adapter (CA), Host Channel Adapter (HCA)	An IB device that terminates an IB link and executes transport functions. This may be an HCA (Host CA) or a TCA (Target CA)
HCA Card	A network adapter card based on an InfiniBand channel adapter device
IB Devices	An integrated circuit implementing InfiniBand compliant communication
IB Cluster/Fabric/ Subnet	A set of IB devices connected by IB cables
In-Band	A term assigned to administration activities traversing the IB connectivity only
Local Identifier (ID)	An address assigned to a port (data sink or source point) by the Subnet Manager, unique within the subnet, used for directing packets within the subnet
Local Device/Node/ System	The IB Host Channel Adapter (HCA) Card installed on the machine running IBDIAG tools
Local Port	The IB port of the HCA through which IBDIAG tools connect to the IB fabric
Master Subnet Manager	The Subnet Manager that is authoritative, that has the reference configuration information for the subnet
Multicast Forwarding Tables	A table that exists in every switch providing the list of ports to forward received multicast packet. The table is organized by MLID
Network Interface Card (NIC)	A network adapter card that plugs into the PCI Express slot and provides one or more ports to an Ethernet network
Standby Subnet Manager	A Subnet Manager that is currently quiescent, and not in the role of a Master Subnet Manager, by the agency of the master SM
Subnet Administrator (SA)	An application (normally part of the Subnet Manager) that implements the interface for querying and manipulating subnet management data

Term	Description
Subnet Manager (SM)	One of several entities involved in the configuration and control of the IB fabric
Unicast Linear Forwarding Tables (LFT)	A table that exists in every switch providing the port through which packets should be sent to each LID
Virtual Protocol Interconnect (VPI)	An NVIDIA technology that allows NVIDIA channel adapter devices (ConnectX®) to simultaneously connect to an InfiniBand subnet and a 10GigE subnet (each subnet connects to one of the adapter ports)

#### **Related Documentation**

Document Name	Description
InfiniBand Architecture Specification, Vol. 1, Release 1.2.1	The InfiniBand Architecture Specification that is provided by IBTA
IEEE Std 802.3ae™-2002 (Amendment to IEEE Std 802.3-2002) Document # PDF: SS94996	Part 3: Carrier Sense Multiple Access with Collision Detection (CSMA/CD) Access Method and Physical Layer Specifications Amendment: Media Access Control (MAC) Parameters, Physical Layers, and Management Parameters for 10 Gb/s Operation
Firmware Release Notes for NVIDIA adapter devices	See the <u>Release Notes</u> relevant to your adapter device
MFT User Manual and Release Notes	NVIDIA Firmware Tools (MFT) User Manual and Release Notes documents
WinOF User Manual	Mellanox WinOF User Manual describes the installation, configuration, and operation of NVIDIA Windows driver
VMA User Manual	NVIDIA VMA User Manual describes the installation, configuration, and operation of NVIDIA VMA driver

# **Documentation History**

- <u>Release Notes History</u>
- User Manual Revision History

## **Release Notes History**

- Release Notes Change Log History
- Bug Fixes History

## **User Manual Revision History**

Releas e	Date	Description
5.7	August 2022	<ul> <li>Added <u>Out of Order (OOO)</u> under RoCE section</li> <li>Added section describing <u>Dumping Steering Info</u></li> </ul>
	June 2023	Added an important note to IPsec Crypto Offload
5.6	April 2022	<ul> <li>Added <u>OpenFlow Meters</u> section</li> <li>Added <u>Installation on Community Operating Systems</u> section</li> </ul>
5.5	December 2021	<ul> <li>Added "Forward to Multiple Destinations" section</li> <li>Added "Open vSwitch Metering" section</li> <li>Added "Multiport eSwitch Mode" section</li> <li>Added "Bridge Offload" section</li> <li>Added "TC Configuration for ConnectX-6 Dx and Above" subsection</li> </ul>

Releas e	Date	Description
5.4-3	October 2021	Removed <u>LASH Routing Algorithm</u>
5.4-2	August 2021	<ul> <li>Added <u>CT CT NAT</u> section</li> <li>Added <u>Representor Metering</u> section</li> <li>Updated <u>VF Metering</u> section</li> <li>Removed sysfs VXLAN portion of the <u>Enabling VXLAN</u> <u>Hardware Stateless Offloads</u> section</li> </ul>
5.4	June 2021	Updated <u>SR-IOV Live Migration</u>
5.3-1	March 31,2021	<ul> <li>Added PTP Cyc2time Hardware Translation Offload section</li> <li>Added Connection Tracking Performance Tuning section</li> <li>Added VF Metering section</li> <li>Added note under OVS-DPDK Hardware Offloads section</li> <li>Updated Persistent Naming section</li> <li>Updated command under Connection Tracking Offload section</li> <li>Added <u>sFlow</u> description under OVS-DPDK Hardware Offloads section</li> </ul>
5.2	February 14, 2021	<ul> <li>Added <u>Setting up MLNX_OFED YUM Repository Using</u> <u>add-kernel-support</u> section</li> <li>Added <u>Setting up MLNX_OFED apt-get Repository Using -</u> <u>-add-kernel-support</u> section</li> </ul>
	January 19, 2021	Added OpenSSL with kTLS Offload section
	January 4, 2021	<ul> <li>Added <u>Offloaded Traffic Sniffer</u> section</li> <li>Added <u>Tx Port Time-Stamping</u> section</li> <li>Added <u>VLAN Push/Pop</u> section</li> <li>Added <u>sFLOW</u> section</li> <li>Added <u>E2E Cache</u> section</li> <li>Added <u>Geneve Encapsulation/Decapsulation</u> section</li> <li>Added <u>Parallel Offloads</u> section</li> <li>Updated <u>SR-IOV VF LAG</u> section</li> </ul>

Releas e	Date	Description
		<ul> <li>Removed Installing MLNX_OFED on Innova™ IPsec Adapter Cards section</li> <li>Removed Updating Firmware and FPGA Image on Innova IPsec Cards section</li> </ul>
5.1-2	September 17, 2020	Added Packet Pacing for Hairpin Queues section
5.1	July 28, 2020	Updated the content of the entire document following the removal of support for ConnectX-3, ConnectX-3 Pro and Connect-IB adapter cards, as well as the deprecation of RDMA experimental verbs library (mlnx_lib)
		Added SR-IOV Live Migration section
		Added <u>SR-IOV VF LAG</u> section
5.0-2	April 23, 2020	Added Interrupt Request (IRQ) Naming section
	April 6, 2020	Added Kernel Transport Layer Security (kTLS) Offloads section
5.0	March 3, 2020	<ul> <li>Added <u>IPSec Crypto Offload</u> section</li> <li>Added <u>OVS-DPDK Hardware Offloads</u> section</li> <li>Updated <u>OVS Hardware Offloads Configuration</u> section</li> </ul>
4.7	December 29, 2019	Added <u>Configuring Uplink Representor Mode</u> section
	December 13, 2019	<ul> <li>Added <u>Performance Tuning Based on Traffic Patterns</u> section</li> <li>Added "num_of_groups" entry to table <u>mlx5_core</u> <u>Module Parameters</u></li> <li>Added <u>.Mediated Devices v5.4-0.5.1.1-Beta</u> section</li> </ul>
	September 29, 2019	Updated Additional Installation Procedures section
4.6	May 13, 2019	<ul> <li>ethtool section updates: Added description of -f flashing option to <u>Ethtool Supported Options</u> table</li> </ul>
	April 30, 2019	ethtool section updates:

Releas e	Date	Description
		<ul> <li>Updated the description of <u>ethtool -s eth<x></x></u> <u>advertise <n> autoneg on</n></u> counter under Ethtool</li> <li>Added the following counters under Ethtool:         <ul> <li><u>ethtoolshow-fec eth<x></x></u></li> <li><u>ethtoolset-fec eth<x> encoding</x></u> <u>auto   off   rs   baser</u></li> </ul> </li> <li>Added <u>Devlink Parameters</u> section</li> <li>Added <u>Limit Bandwidth per Group of VFs</u> section</li> <li>Added <u>Disabling RoCE</u> section</li> <li>Added <u>RDMA-CM QP Timeout Control</u> section</li> <li>Added <u>RDMA-CM Application Managed QP</u> section</li> </ul>
4.5	December 19, 2018	<ul> <li>Reorganized Chapter 2, "Installation": Consolidated the separate installation procedures under <u>Installing NVIDIA</u> <u>OFED</u> and <u>Additional Installation Procedures</u></li> <li>Added <u>Installing NEO-Host Using mInxofedinstall Script</u></li> </ul>
	November 29, 2018	<ul> <li>Added the following sections:</li> <li>Local Loopback Disable</li> <li>Offsweep Balancing</li> </ul>

© Copyright 2023, NVIDIA. PDF Generated on 06/05/2024